SOUTH CAROLINA COMMISSION ON HIGHER EDUCATION



ANNUAL ACCOUNTABILITY REPORT FISCAL YEAR 2011-12

September 2012

1122 Lady Street, Suite 300 Columbia, S.C. 29201 Tel: 803.737.2260 / Fax: 803.737.2297 www.che.sc.gov (Blank)



South Carolina Commission on Higher Education

Mr. Kenneth B. Wingate, Chair
Dr. Bettie Rose Horne, Vice Chair
Ms. Natasha M. Hanna
Ms. Elizabeth Jackson
Dr. Raghu Korrapati
Ms. Leah B. Moody
Vice Admiral Charles Munns, USN (ret.)
Mr. Kim F. Phillips
Mr. Y. W. Scarborough, III
Dr. Jennifer B. Settlemyer
Mr. Rodney A. Smolla
Mr. Hood Temple
The Honorable Lewis R. Vaughn

Ms. Julie J. Carullo Acting Executive Director

September 17, 2012

The Honorable Nikki R. Haley, Governor of the State of S.C. Members of the S.C. General Assembly

The S.C. Commission on Higher Education (CHE) is pleased to submit for your review its annual accountability report for Fiscal Year 2011-12. The report includes an executive summary, an organizational profile, and information pertaining to the elements of the Malcolm Baldrige Award Criteria per the Budget & Control Board's 2011-12 Accountability Report guidelines.

In past years, CHE also submitted each January a separate report on the state's public institutions of higher education in accordance with S.C. Code §59-101-350. The report, entitled "A Closer Look at Public Higher Education in South Carolina: Institutional Effectiveness, Accountability, and Performance," provided information and performance trends for key data for our state's public institutions, and prior to 2006, served as the annual accountability report for the public higher education institutions. Each institution now submits its own accountability report. The "Closer Look" report was suspended in 2010 by a budget proviso that remains in effect as of FY 2012-13.

We are proud of the work of CHE in fulfilling its role as the state coordinating body for public higher education. If I can provide any additional information or material relating to our agency, please contact me at 737-2275.

Sincerely,

Julie J. Carullo

Acting Executive Director

Enclosure

Accountability Report Transmittal Form

Agency Name: S.C. Commission on Higher Education

H03

<u>Date of Submission</u>: September 17, 2012

Agency Director: Ms. Julie Carullo

Agency Director's E-Mail: jcarullo@che.sc.gov

Agency Contact: Mr. Tony Brown

Agency Contact's E-Mail: abrown@che.sc.gov

Agency Contact's

<u>Telephone Number</u>: (803) 737-3920

Note: In accordance with Budget and Control Board requirements, CHE has submitted the required four (4) printed copies and an electronic version (e-mailed) of the report to the Office of State Budget, Attention: Karen Rhinehart (Krhinehart@budget.sc.gov), Office of State Budget, Edgar A. Brown Building, 1205 Pendleton Street, Suite 529, Columbia, SC 29201.

TABLE OF CONTENTS

S.C. Commission on Higher Education Annual Accountability Report Fiscal Year 2011-12

	Page
SECTION I – EXECUTIVE SUMMARY	1
Mission, Values, Services Offered and Overarching Strategic Goals	1
Major Achievements from Past Year	2
Key Strategic Goals for Present and Future Years	5
Key Strategic Challenges	12
Use of Accountability Report to Improve Organizational Performance	14
SECTION II – ORGANIZATIONAL PROFILE	14
Major Products and Services and Delivery Method	14
Key Customers and Their Key Requirements/Expectations	
Other Key Stakeholder Groups	16
Key Suppliers and Partners	16
Operation Locations	17
Number of Workforce	17
Regulatory Environment	17
Performance Improvement System	17
Organizational Structure	17
Organizational Chart	19
Expenditures/Appropriations Chart	20
Major Program Areas Chart	21
Section III – Elements of Malcolm Baldrige Award Criteria	22
Category 1. Senior Leadership, Governance, and Social Responsibility	
Category 2. Strategic Planning	22
Category 3. Customer and Market Focus	
Category 4. Measurement, Analysis, and Knowledge Management	25
Category 5. Workforce Focus	
Category 6. Process Management	
Category 7. Results	26
Listing of tables and charts as presented in Category 7	ii

Section III, Category 7, Results – Listing of Tables and Charts

Note: Fiscal Years below are abbreviated and indicated by end year, i.e., FY 2011-12 listed as FY12.

I	Page
7.1-1, Production of Annual Reports and Publications Providing Institutional Data and Higher Education Facts and Figures	26
7.1-2, Data Support Activities for Higher Education	27
7.1-3, Scholarship and Grant Programs	27
Table 3a, Staff Activity regarding Scholarship/Grant Awareness and Appeals, FY08 to FY12	
Table 3b, State Appropriations for Undergraduate Scholarship and Grant Programs, FY09 to FY13	
Graph 3c, Annual Awards (Number and Dollars) for State Undergraduate Scholarship and Grant Program Type Institution (Public or Independent) by Year, FY08 to FY12	18
Graph 3d, Scholarship Awards by Program, FY08 to FY12	
Graph 3e, Scholarship Dollars Awarded by Program, FY08 to FY12	
Graph 3f, Percent of State Undergraduate Scholarship and Grant Awards by Program, FY08 & FY12	
Graph 3g, Percent of State Undergraduate Scholarship and Grant Dollars Awarded by Program, FY08 & F	Y12
Graph 3h, Average Award Amounts by Program, FY08 and FY12	
Table 3i, National Guard Student Loan Repayment Program, FY08 to FY12	
Table 3j, National Guard College Assistance Program, FY08 to FY12	
7.1-4, Program Participation, Southern Regional Education Board (SREB)	35
Table 4a, SC Students Participating in SREB Programs, 2007 to 2011 and FY08 to FY12	
7.1-5, Access and Equity – Minority Participation in Public Institutions	36
Graph 5a, Minority Enrollment in S.C. Public Colleges by Sector and Level, Fall 2007 to Fall 2011	
Graph 5b, Graduation Rates of Minority Students Compared to All Students by Cohort, S.C. Public Institutions by Sector, Most recent three-year cohort trends	
Graph 5c, Percent of Minority Faculty Teaching in S.C.'s Public Institutions, Fall 2007 to Fall 2011	
7.1-6, Veterans Education and Training Program	39
7.1-7, CHE's Programs for Promoting Early Awareness of Higher Education and Preparation for Participation in Higher Education 7.1-7a, Gaining Early Awareness and Readiness for Undergraduate Programs (GEAR UP) 7.1-7b, Higher Education Awareness Program (HEAP) 7.1-7c, College Goal Sunday South Carolina 7.1-7d, College Access Challenge Grant Program	40
7.1-8, Ensuring Quality Academic Programs	47
Table 8a, Academic Program Review, FY08 to FY11	
Table 8b, Academic Program Approval and Review Activity, FY08 to FY12	
Table 8c, Academic Policy Development & Participation in Advisory Activities, FY08 to FY12	
Table 8d, Competitive Grant Programs for Public Institutions, FY08 to FY12	
Table 8e, Competitive Grant Programs for Public Institutions — Dollars Awarded, FY08 to FY12 Table 8f, Institutional Program Licensing Activity — FY08 to FY12	
7.1-9, Research University Infrastructure Act Project Certification	50
7.1-10, S.C. SmartState Program (formerly, S.C. Research Centers of Economic Excellence).	51

SECTION I – EXECUTIVE SUMMARY

Mission and Values

The S.C. Commission on Higher Education (CHE) operates pursuant to the S.C. Code of Laws, as amended, §59-103-5, et seq. CHE's website is www.che.sc.gov.

MISSION

The S.C. Commission on Higher Education will promote quality and efficiency in the state system of higher education with the goal of fostering economic growth and human development in S.C.

VALUES

CHE values

- the importance of quality higher education
- the accessibility of this education to the citizens of the state
- the accountability of the institutions to their students and the General Assembly
- excellence on the part of its staff in performing its functions
- excellence on the part of the institutions in providing educational opportunities

SERVICES OFFERED

CHE serves as the coordinating board for S.C.'s 33 public institutions of higher learning and is responsible for serving a dual role within state government, acting both as an advocate for higher education and an oversight entity on behalf of the General Assembly. The agency's primary value to the state lies in the benefit of having an entity responsible for bringing to light and working through myriad issues to assure a balance between student and taxpayer interests and institutional policies, aspirations, and needs.

CHE carries out its mission through statewide planning and working with institutions to promote quality, access, and efficiency in the state's higher education system while balancing advocacy, stewardship, and accountability. The major functions of CHE can be categorized broadly into four areas including: advocacy and coordination, information services, accountability, and administration. These functions are carried out through activities of CHE and each of its divisions — Academic Affairs and Licensing; Finance, Facilities, and Management Information System; Student Services; and Planning and Access. In performing its responsibilities, CHE works closely with institutions to expand educational opportunities for the state's citizens, to invest in research for economic development and a better quality of life, and to increase cooperation and collaboration for higher levels of efficiency and quality in higher education opportunities in the state.

OVERARCHING STRATEGIC GOALS

The following broadly defined goals have been established to provide guidance and evidence of direction for future work of CHE:

- To make S.C. a global leader by working with business and industry to foster higher education's role in economic growth and human development.
- To maintain positive relations with the Governor, the Legislature, state agencies, parents, and students and to provide them and the general public with accurate information on S.C. higher education.

- To present the needs and develop support for appropriate funding of public colleges and universities.
- To address strategic issues in public and private higher education as they are identified and to ensure a continuous process of assessment and improvement in the colleges and universities.
- To assure access to and equality of educational opportunity among underrepresented populations in S.C. higher education.
- To promote quality and diversity in the academic offerings of institutions of higher learning.
- To prevent or eliminate unnecessary duplication of degree programs among the state's institutions.
- To expand postsecondary educational opportunities for S.C. residents, to recognize student achievement, and to encourage excellence in teaching and research by administering various higher education programs.
- To ensure that non-public educational institutions, other than those exempted by statute, are legitimate educational enterprises and that they are fulfilling their purposes.

Major Achievements from the Past Year

- ♦ As one of its main goals, CHE supports the implementation of a statewide strategic plan for higher education that was released in March 2009 by the legislatively-appointed Higher Education Study Committee (HESC). The Action Plan and follow up study, *The Economic Return on Investment in S.C.'s Higher Education*, which was conducted by the University of South Carolina's (USC) Division of Research of the Darla Moore School of Business and released on August 19, 2009, are accessible at www.che.sc.gov/HigherEd_ActionPlan.htm. Progress updates on activities of CHE and institutions in implementing the Plan are provided regularly throughout the year. Staff also continues to pursue activities to increase awareness of the value of higher education to the state and individuals.
- ◆ As part of efforts to implement the Action Plan and the goal of making our state one of the most educated states, CHE staff continued work with institutional representatives and other key stakeholders on an initiative, Carolina Certificates, that is aimed at increasing adult participation in higher education. Steering committees and task force committees made up of representatives from higher education institutions, the S.C. Department of Education, Adult Education and Literacy Council Centers, the S.C. Department of Commerce, and the S.C. State Library Commissioners were appointed to oversee implementation activities. Pilot studies have begun and progress updates are provided regularly throughout the year.
- ◆ During FY 2011-12, CHE conducted on-going work to strengthen relationships with key state partners in order to enhance and improve communications. CHE's director and staff participated in initiatives regarding statewide planning and K-20 issues by serving on the Competitiveness Council and its Education Task Force and other relevant committees. CHE staff continues to ensure implementation of the Education and Economic Development Act (EEDA) of 2005. CHE disseminated electronic updates to provide information on higher education and CHE activities. CHE continues to employ a consent agenda format adopted in 2008 for its monthly meetings to provide additional time for discussions of important policy matters for higher education.
- ♦ On November 11, 2011, the CBS Evening News aired a lead story about the SmartState Program[™] on its evening national broadcast. CHE staff worked closely with the program

producer to coordinate this story. In November 2011, the SmartState Program Review Board released the news that more than \$1.2 billion in non-state investment has entered the state economy through the SmartState Program; in addition, more than 7,000 high-paying jobs have been created through the program. In December 2011, the SmartState Program hosted the first SmartState Program National Conference in Charleston. The event was coordinated by the SmartState Program Review Board, CHE staff, and the SmartState Program Council of Chairs, which is the collective organization of all the SmartState Program Endowed Chairs. The event included presentations and participation from leaders of many distinguished organizations, including the Government of Australia, the Government of Israel, Harvard University, U.S. Navy, Federal Reserve Bank, U.S. Department of Commerce, National Center for Manufacturing Sciences, AT&T, Michelin, General Electric, American Medical Association, and others. The purpose of the conference was to bring national attention to the knowledge-based economic development in South Carolina through the SmartState Program. At least 250 representatives from industry, government, and academia attended; the event received positive press coverage, including the Wall Street Journal and BBC Radio. By the end of FY 2012-13, the 48 Centers of Economic Excellence had received \$188.9 million in non-state matching pledges, which is 99% of all matching funds required by statute; of these non-state matching pledges, \$175.5 million (92%) have been received from program investors. Thirty-five of 48 Centers of Economic Excellence have received the full amount of the required equal amount non-state match and have drawn down the full amount of the respective state funding.

CHE continued to work in FY 2011-12 to secure recurring funding for the state's Higher Education Electronic Library, Partnership Among S.C. Academic Libraries (PASCAL), which includes participation of 53 public and private institutions. After being funded initially in FY 2004-05 with \$2 million in non-recurring (one-time) funds and in each year until FY 2008-09, PASCAL saw its recurring funding reduced in FY 2008-09 to \$200,000 and ultimately to \$169,674, the current base funding as of FY 2011-12. This figure represents more than a 90% reduction in original funding. In light of the budget reduction and lack of restored state funding in recent years, member institutions have been asked to pay increased assessments in order to maintain essential PASCAL services.

Budget reductions coupled with the fee assessment have exacted a heavy toll on individual institution library budgets, resulting in significant permanent collection funding losses statewide. Despite this toll on institutional collections, member institutions have maintained participation in the program, a fact which underscores both the importance of PASCAL resources and the significance of collaboration among the state's higher education institutions. In January 2012, PASCAL libraries agreed to participate with the South Carolina State Library in a joint procurement for core electronic resources. PASCAL libraries agreed to support a cornerstone element of the DISCUS package using institutional funds. This allowed the State Library to upgrade resources available to citizens through public and school libraries and should allow academic libraries to reduce their expenditures for core resources through PASCAL in FY 2012-13. While this agreement is remarkable and historic for South Carolina libraries, it should be noted that this consolidation of resources takes place within the context of large losses absorbed by all libraries since 2009. Indeed, when the full costs related to the joint procurement are analyzed, PASCAL libraries will likely expend the same overall amount for slightly more content as some expenditures are shifted back to the institutional level. Further, while the new content is important for supporting core undergraduate education, it is not in the same domain as the research and disciplinary material which were cut in 2009.

In FY 2011-12, the General Assembly authorized \$1.5 million for PASCAL if available from excess unclaimed lottery prize funds. At fiscal year-end 2011-12, PASCAL received \$1.25

million. These one-time funds will enable PASCAL in FY 2012-13 to expand content access through a combination of creative one-time purchases and/or multi-year licenses for essential discipline materials that were previously cut, as well as to modernize elements of its discovery and delivery infrastructure in order to improve the scope of services and increase efficiencies in academic library operations. In FY 2012-13, no additional funding was provided, but PASCAL remains in the first priority position on the excess unclaimed lottery prize funds list for \$1.5 million should excess unclaimed prize funds above the certified funds of \$12.4 million become available. While PASCAL is in a good position to realize the additional funding in FY 2012-13, the outcome will not be known until nearer the end of the fiscal year. Along with the colleges and universities, CHE will continue to seek from the state a stable funding source for this important statewide project. Additional information on PASCAL is available below under *Key Objectives for FY 2012-13 and Upcoming Years*, page 5.

- ♦ Higher education institutions have lost nearly 50% of their base recurring state funding since the beginning of FY 2008-09. CHE, along with the institutions, continued during the year to advocate for increased operating funds for institutions and also for funds in support of maintenance needs. In the budget approved by yearend for FY 2012-13, appropriations for higher education included level general fund operating appropriations for colleges and universities with the exception of recurring funds provided for two universities for special projects and AHEC. Non-recurring funding for colleges and universities totaled just under \$90 million with \$32.5 million appropriated from the Capital Reserve Fund and the lottery for maintenance and deferred maintenance needs.
- ♦ With the current economic conditions and increased college costs, support for need-based grants remains critical and is vital to success in improving the number of South Carolinians who enter college and graduate. Need-based financial aid is essential to any state that seeks to enhance the participation of students who have limited financial means. In recent years, funding for merit-based scholarships has grown to keep pace with increased numbers of eligible students, but funding for need-based grants has not. As of FY 2012-13 appropriations, the state's merit programs (Palmetto Fellows, LIFE and S.C. HOPE) continues to represent 70% of approximately \$330 million in dollars appropriated, whereas state need-based aid programs (CHE Need-Based and Tuition Grants) represent 16%, and Lottery Tuition Assistance at two-year institutions represents 14%.

Included in the FY2012-13 appropriations, the General Assembly provided an increase for FY 2012-13 of \$4 million for the S.C. Need-Based Grant Program and \$1.5 million for S.C. Tuition Grants. For the S.C. Need-Based Grant Program, the additional funding continues to be allocated according to a methodology enabled by the General Assembly in 2008 to ensure that funds are reaching the neediest students. The change in methodology, which was made permanent in 2011 with the passage of S.172 (Act 24), allows for additional funds to be allocated on the basis of Pell Grant recipients as a measure of financial need instead of enrollment. CHE will continue its efforts in coordination with institutions to seek increases to need-based aid to address the imbalance that exists between merit-based and need-based student aid.

While the federal Pell Grant program also provides assistance to need-eligible students and the maximum-allowable award has increased to \$5,550 in recent years. South Carolina families impacted by the economic conditions or fall short of eligibility but have demonstrated need may be eligible for need-based assistance and this support often makes the difference as to whether or not postsecondary education is postponed. CHE along with higher education institutions will continue to work to gain increases to need-based student

financial aid to promote affordable and accessible education so that financial need does not become a barrier to enrolling and completing a degree program in a college or university.

Key Strategic Goals for Present and Future Years

On an annual basis, CHE's major goals and annual objectives are reviewed and included in the Executive Director's planning process and performance evaluation process. The most significant of the goals for FY 2011-12 and for the upcoming year are reflected below. Key strategic goals are listed and followed by on-going and future management objectives. The status for each is indicated as applicable.

Key Objectives for FY 2011-12 and Upcoming Years:

- 1) CHE will continue efforts to implement the higher education Action Plan and ensure broad participation through the engagement of the business community, colleges and universities, state and local government, and the public as a whole. The Action Plan and its implementation will inform future work and direction of CHE. **Status:** See also related report above under "Major Achievements." CHE will continue to build on this work.
- 2) CHE will develop a broad consultation to 1) engage the colleges and universities in a coherent focused strategy of leadership; 2) work with state and community leaders to better understand the value of higher education, and 3) work with communities to engage local leadership in creating an education culture. **Status:** Led by the Executive Director, work on developing a strong education culture in S.C. continued through implementation of the Know2 initiative aimed at changing attitudes and beliefs in communities throughout the state concerning the importance and attainability of higher education. The initiative reinforces two key concepts: 1) Know that in the world of today being highly educated is essential for economic success and a high quality of life and 2) Know that being highly educated is possible for individuals, their family and the community. CHE has partnered with the S.C. Higher Education Foundation and through the College Access Challenge Grant program is initiating pilots in several S.C. communities.
- 3) Building on recent initiatives and planning considerations, CHE will continue efforts to ensure an appropriate state-level accountability system for higher education in conjunction with the implementation of the Action Plan. *Status:* In 2011, Governor Haley initiated conversations with higher education leaders concerning higher education and an accountability-based funding model. In follow-up to the conversations, CHE worked collaboratively with the institutions to develop recommendations. During 2012, a joint resolution (S.1397) was introduced during the 2012 session concerning the implementation of a new accountability-based funding system for universities. The resolution was not enacted.
- 4) CHE will continue its work to strengthen CHE's relationship with key state partners including the S.C. Department of Commerce and the S.C. Department of Education as well as to enhance and improve communications with all relevant stakeholders including, but not limited to, the Governor and General Assembly, institutions, students and their parents, the public, and business community. **Status:** CHE will continue efforts under this goal in the upcoming year. See also related report above under "Major Achievements."
- 5) CHE will continue to advocate for increased funding for need-based aid. **Status:** See above under "Major Achievements" and item 1d below under "On-going and Future Program Management Objectives of the Agency" for additional information and details.
- 6) CHE will continue to work with PASCAL to ensure success of the statewide Higher Education Electronic Library initiative through monitoring its continuing implementation. *Status: To*

enable continuation of PASCAL, CHE along with the institutions will continue efforts to seek restored stable state funding for this valuable project, including resourceful funding opportunities such as the excess unclaimed lottery prize funds line mentioned above. Continued additional funding will help PASCAL extend licensed resources, facilitate replacement of aging infrastructure, and accelerate collaboration in collection management, storage, processing and delivery of electronic materials that would allow institutions further leverage resources through gains in efficiency. (See pages 3-4 for additional information concerning PASCAL.)

- 7) CHE will continue to work in cooperation with institutional finance officers and other institutional representatives to improve policies concerning recommendations for institutional operating funding and other budgetary requests for institutions by: a) continuing to refine the Mission Resource Requirement Funding Model (MRR), [which calculates the recommended level of state operational support, less student tuition and fee revenues at an agreed upon rate, based on institutional, peer, and national data in the areas of instruction, research, public service, libraries, student services, physical plant, and administration] to ensure it is logical and conforms with best practices; b) reviewing and revising the criteria currently employed in making recommendations to the General Assembly for institutional requests for special funding outside of the general operating funding; and c) ranking and advocating for institutional capital projects for which state capital bond support is requested. **Status:** See also related report above under "Major Achievements." CHE continues to work with institutions in the development of a coordinated approach to higher education funding.
- 8) CHE will work to identify and recommend changes to improve the capital project review and approval process and to upgrade available facilities information on institutional needs. **Status:** During FY 2008-09, CHE worked on changes to improve the capital project review and approval process (CPIP Year 2) including recognition of funding related to the accumulation of maintenance needs on the individual campuses as an integral part of the capital improvement bond (CIB) request. Completed revisions to CPIP Year 2 scoring resulted in a FY 2009-10 CIB request that included three parts: Part 1 - Funding directed at addressing the significant amount of accumulated maintenance needs (formerly referred to as "deferred maintenance"); Part 2 – Funding in support of Phase 1 of the capital project approval process adopted by the Joint Bond Review Committee (JBRC) in which 1.5% of the estimated total project is provided to Pre-Design Architectural and Engineering (A&E) activities needed to refine estimates and secure appropriate funds needed to execute the project; and Part 3 – Funds to renovate, refurbish, and/or construct buildings considered state priorities based on an adopted CHE scoring rubric. While CHE and the institutions continue to support the need for capital funding through a bond issue, economic conditions have not permitted consideration and CHE has not advance specific bond recommendations since FY 2009-10.
- 9) CHE will advocate for efficient and effective state policies associated with the review and approval of permanent improvement projects, the procurement of goods and services, and human resource activities at our public colleges and universities. Status: CHE worked with the institutions in advancing regulatory relief legislation for the colleges and universities. In 2011, S.172 (Act 74) was enacted and provides among other reforms changes to facilities and procurement. With regard to facilities, the current process was retained but thresholds for required establishing projects were increased. CHE will continue to work with institutions and the General Assembly to identify and advance additional reforms to promote efficiency while retaining appropriate accountability.
- 10) CHE will provide leadership under the terms of the EEDA to develop more seamless transitions among the levels and types of the state's public higher education institutions and between the state's higher education institutions and the state's K-12 public school system as well as increase the rigors of the high school curricula and align it with college curricula.

Status: Under the direction of CHE, the S.C. Course Alignment Project (SC CAP) is one of the first statewide collaborative efforts to bring together high school and college faculty to align high school exit courses with entry-level college courses. The project focuses on aligning core high school exit courses in math, English/language arts, and science with entry-level college courses in the same disciplines. The Educational Policy Improvement Center (EPIC) at the University of Oregon, a national and international leader in the area of high school-tocollege alignment, continues to facilitate the project in partnership with the Commission on Higher Education (the lead agency), the S.C. Department of Education, and the S.C. Technical College System. A project website that provides ongoing resources, project documents, and updated information for the public and project participants is regularly updated to serve as an interactive communication site about the issue of K-16 alignment. A project newsletter distributed periodically to stakeholders and other interested parties provides updates about the project. Additionally, a steering committee representing all stakeholders, including the business community, provides ongoing project support and guidance. College readiness standards for S.C. have been developed and paired courses have been designed, tested during a pilot implementation, and revised based on faculty feedback. These courses consist of a secondary course which is matched or "paired" with a postsecondary one and aligned with the college readiness reference standards. Seventeen aligned courses were developed in English (five courses), mathematics (five courses), and science (seven courses). Course packets created for these paired courses contain the course syllabus; lab/classroom activities and scoring rubrics; out-of-class assignments and scoring rubrics; assessments and scoring rubrics; and a list of recommended readings, resources, and websites. The course packets also explain how courses are aligned to state academic standards and college readiness standards and explain the elements of paired course alignment. These paired courses were taught by 32 faculty implementers in 13 clusters across the state during the 2009-2010 school year. The paired course materials were revised in the fall of 2010 based on the feedback received from the pilot implementers and the revised paired course materials were provided to 79 new and returning implementers at a training workshop held on February 5, 2011. These implementers were grouped by region, completed several partnership building activities during spring 2011 and a training workshop in October 2011, and taught paired courses during the 2011-2012 school year. In spring 2012, CHE and EPIC staff held regional workshops across the state for high school, college, and university administrators so that participants could learn more about the project to support project goals and efforts in the classroom as well as to meet administrator colleagues from nearby institutions with whom they share students. CHE and EPIC continue to plan for statewide distribution of the paired courses and are actively recruiting additional participants for the project. It is expected that the project will support 120 implementers during the 2012-13 school year. Please see <u>www.epiconline.org/south_carolina</u> for additional information about this project, including a detailed timeline of activities and videos of faulty participants teaching the paired courses and students who discuss their overwhelmingly positive experiences as participants in the project.

In further response to the EEDA, CHE, in collaboration with the public institutions of higher education and AcademyOne, the software developer, continue to implement the **S.C. Transfer & Articulation Center (SC TRAC)**, a web-based course articulation and transfer system for statewide use by students. The system, available online at www.SCTRAC.org, is designed to facilitate student transitions between and among S.C.'s institutions of higher education. SC TRAC is an on-demand, web-based platform that provides information and services for transfer students and the institutions that serve them. As such, the system displays detailed and up-to-date information on degree pathways; provides students with an easy way to access transfer agreements developed between public institutions in a searchable database; and enables students to compare current courses against equivalent courses at another institution. The project spans several years and is divided into multiple phases. During Phase One, institutions were provided with the following electronic tools by AcademyOne: the Transfer Agreement Management Center, which enables institutions to publish their transfer

agreements, codify them, and promote them to prospective students; the Course Equivalency Management Center, which helps institutions map their courses to equivalencies at other institutions, record them in the database, and provide updates; and the Transfer Profile Management Center, which provides a summary of transfer attributes so that institutions can promote their programs and services with pictures and historical attributes. During Phase Two, AcademyOne created a customized web portal that serves as the main interface for the system. The portal (www.SCTRAC.org) was launched on April 1, 2010, and the system is now available to the state's students and institutions. During Phase Three, AcademyOne implemented interfaces at the institutions so that information related to course articulation and transfer is easily added into the system and displaced on the SC TRAC website. The Equivalency Synchronizer interface allows equivalency data from each institution to be synchronized with the SC TRAC database to save institutions the time and effort of recording course equivalencies in two places while ensuring timeliness and correctness of information. The Coursework Importer interface enables the import of an individual student's coursework history (including each course taken, when the course was taken, the grade earned for the course, and the number of credits earned), saving the student time and effort since there is no need to input data manually into the system. In support of statewide policies, Advanced Placement and International Baccalaureate exam transfer-in credit awards were created and recorded in SC TRAC by all institutions. For the transferability of universally transferable courses among and between all public institutions (86 courses per the Statewide Articulation Agreement), SC TRAC was used by institutions to systematically record all possible transferable course equivalencies.

In March 2011, the Postsecondary Electronic Standards Council (PESC) announced SC TRAC as the winner of PESC's 12th Annual Competition for Best Practices. SC TRAC received high praise from the Board Review Committee for Best Practices because the system "focuses strategically on a high risk population (transfer students) through collaboration and the use of centralized resources and infrastructure, resulting in a robust, statewide solution that streamlines student transfer steps." The receipt of such a prestigious national award recognized South Carolina's commitment to ensuring seamless transitions for students from secondary to postsecondary education. On February 21, 2012, the second annual SC TRAC User Group Conference was held in Columbia, SC, and featured a keynote by Mr. David Moldoff, Founder and CEO of AcademyOne and included presentations on functionality, current project activities, marketing SC TRAC, and portal enhancement options. During 2011-12, several enhancements were added to the system, including a video User Guide for students, a transfer events calendar, a contact database of institutional system users, and a course equivalencies widget that institutions can place on their own websites. AcademyOne and CHE continue to work with all public higher education institutions to manage course equivalencies and transfer information in the system. Ongoing plans include continuing to install the equivalency synchronizer interface at two-year institutions that wish to take advantage of this functionality and continuing to develop enhancements to the system such as the addition of a High School tab with appropriate content for college-bound K-12 students; the provision of a process for bulk expert opinion requests function that facilitates statewide collaboration among institutions during course equivalency evaluations; and the improvement of the course catalog update process that ensures statewide consistency. CHE staff also work collaboratively with institutions to continuously identify, design, and implement improvements and additional functionalities for the system, thereby enhancing the quality of information provided to students and the public.

11) CHE ended the two-year process to evaluate all education programs at the state's 11 public institutions in partnership with the National Council for the Accreditation of Teacher Education (NCATE) as part of the state's nationally recognized three-way partnership with the SDE, CHE, and NCATE, including data collection, program reports, and site visits. **Status:** The partnership with NCATE, SDE, and CHE ended May 1, 2010. CHE withdrew from the NCATE

partnership as a result of budget cuts to CHE. CHE staff continues to monitor education programs at the public institutions and their status with NCATE and the Specialized Professional Agencies (SPAs). In addition, CHE staff members are staying up-to-date on standards and training involving the merger of NCATE and the Teacher Education Accreditation Council (TEAC) into the new accrediting body: Council for the Accreditation of Educator Preparation (CAEP).

- 12) CHE will continue to review and assess provisions relating to CHE's licensing responsibilities to ensure they are best serving the state and consumers. An increasing number of institutions, especially those that offer online programs that originate in the State, continue to operate in defiance of efforts by the staff. Because enforcement is an escalating issue, the staff will look for options to increase enforcement effectiveness. The staff is also closely monitoring changes initiated by the U.S. Department of Education (USED) for State Authorization and increased accountability in deceptive recruiting practices. Status: Staff has responded to approximately 500 requests about licensing requirements in light of USED changes from outof-state institutions that enroll S.C. residents in distance learning; several have applied and several more have indicated that they will apply for licensing to recruit S.C. residents into distance learning courses or programs. The staff also continues to review and develop consumer protection information to assist individuals in making informed decisions about school choice. The Lottery Commission, in collaboration with the Commission staff, developed a public service announcement (PSA) that highlights strategies for prospective students (accreditation/transfer credit, degree/certificate, and cost/debt). Local television stations have generously broadcast the PSA. CHE will seek statutory and regulatory changes as needed. CHE will continue to pursue ways to inform the public about making wise education choices and statutory changes, as deemed prudent, such as the one pursued in past years to make it unlawful for a person to knowingly issue, manufacture, or use an illegitimate academic credential.
- 13) CHE will continue to improve accessibility to information and data products by: a) revamping CHE's website to provide a more user-friendly web presence that enhances the accessibility and availability of information about CHE, its work, and available data products and b) continuing efforts to automate the receipt of data electronically from the public institutions. *Status:* CHE staff continues to work on improving the status of data accessibility. However, the significant budget reductions in recent years have impeded progress. In 2010, CHE was awarded a subgrant as part of the federal State Longitudinal Data System Grant awarded to the S.C. Department of Education and is collaborating with the Department to improve connections of statewide education and employment data systems.
- 14) CHE will continue to ensure the strength of the Access and Equity Program through collaborative work with the colleges and universities to: a) achieve more positive outcomes in expanding the pool of minority students who will be academically prepared and motivated to succeed in college, in increasing minority enrollments and graduation rates, in hiring of underrepresented faculty and professional staff (in conjunction with the SREB Doctoral Scholars Program) and in improving campus climates; b) challenge public and private institutions of higher learning to broaden their reach into secondary education schools in S.C. through coordinated efforts to implement programs that identify, motivate, prepare, and provide assistance to underrepresented students in efforts to expand the pool of qualified applicants for college; and c) collaborate with other campus projects that have similar goals and objectives to advance the achievement of underrepresented populations. **Status:** Unfortunately, state funds provided through CHE for the Access and Equity program were lost in FY 2010-11 after the Governor vetoed the budget line and the veto was sustained. CHE will continue to work with institutions to support and promote the importance of Access and Equity and the continuation of institutional programs and look for alternative program funding.

15) CHE will continue efforts to increase awareness of campus safety issues by convening annually a conference to provide a forum for discussion of issues and updated information in the area of campus safety. **Status:** CHE and the Higher Education Foundation continue to sponsor the annual statewide conference. In 2012, the 13th annual Linda B. Floyd Campus Safety Conference was held in Myrtle Beach in February. Planning for next year's conference is underway.

On-going and Future Program Management Objectives of the Agency

- 1) CHE will provide management of the following programs under its purview:
 - a) CHE will manage various competitive grants programs and competitions including the Governor's Professor of the Year Awards, the Service Learning Awards, the Education Improvement Act (EIA) Centers of Excellence program, and the federal Improving Teacher Quality (ITQ) Competitive Grants program. Status: Governor's Professor of the Year Awards: In March 2012, Dr. Hendrikus E. van Bulck of USC Sumter and Dr. Conway F. Saylor of The Citadel were recognized respectively as the two-year and four-year Governor's Professors of the Year. A luncheon was held in recognition of the Professors of the Year and the eight distinguished finalists. Monetary awards and the luncheon have been continued through the generous sponsorship of the S.C. Higher Education Foundation and contributions in 2012 by Flour Corporation, Blue Cross Blue Shield of SC, Wells Fargo, First Citizens Bank, Bank of America, Nelson Mullins Riley & Scarborough, LLP and Mr. Craig Garner Service Learning Awards: On April 5, 2012, Francis Marion University, Tri-County Technical College, and Columbia College each received an award for Service Learning Excellence for their respective programs. CHE's Service Learning Awards are awarded annually to recognize the extensive contributions made by the service learning efforts of our colleges and universities and their students. The criteria used to select the winners include the ability to resolve community concerns or address community issues; the degree to which the project serves as a meaningful opportunity for students to apply acquired knowledge and skills in solving real world problems to enhance students' learning; the impact of the project on campus; and the integration of the project's activities into academics.
 - **EIA Centers of Excellence:** A request for proposals (RFP) for the FY 2011-12 EIA Centers of Excellence competition for grants was submitted, and we received six new proposals in addition to three continuing proposals. A review panel selected the institutional projects which will receive funding (one new and three continuing projects were selected). Budgets are being closely monitored for projects which were funded for the current and past years. ITQ: The request for proposals (RFP) for the Improving Teacher Quality (ITQ) competition for grants was submitted and we received three new proposals in additional to nine continuing proposals. CHE staff has been providing on-site technical assistance and leadership to campus personnel for meeting the goals stated in institutional grants. Staff plans to initiate a symposium for Centers of Excellence in Teacher Education for all the active centers in order to showcase their work with K-12 students and teachers. CHE's Division of Academic Affairs and Licensing continued with technical assistance workshops for the federal ITQ grants. The workshop was successful in establishing better communication between CHE staff and institutional faculty and administrators and in raising the quality of proposals for the projects submitted. For these reasons, workshops will continue to be offered in the future.

b) CHE will manage two lottery-funded programs, 1) the SmartState Program and 2) the Higher Education Excellence Enhancement program.

SmartState Program: Ongoing activities include the submission, evaluation and awarding of proposals; financial tracking of fund disbursements; certification of pledges for non-state matching funds to the three senior research universities; coordination of SmartState Program Review Board meetings and agendas; coordination of SmartState Program Centers of Economic Excellence Council of Chairs meetings and events; and the annual release of an audit and accountability report to the S.C. General Assembly and S.C. Budget & Control Board. In January 2009, the Washington Advisory Group released a comprehensive evaluation of the SmartState Program for years 2003-2008, in which the program was described as the best of its kind in the nation. In FY 2011-12, the SmartState Program was nominated for the Harvard University Ash Center Innovations in American Government Award. Status: CHE continues to administer the program as required. Five CHE staff members contributed varying percentages of compensated time ranging from 5% to 80% to staff the SmartState Program Review Board, which is responsible for implementing policies and procedures for the SmartState Program, contracting with evaluators and consultants, and coordinating the peer review and onsite visitation processes. The Review Board continued its working relationship with Derrick, Stubbs & Stith, LLP, the program's auditing firm. The Review Board is scheduled to release the required annual audit and accountability report for FY 2011-2012 in November 2012. In addition to its responsibilities for staffing the SmartState Program, CHE provides staff support to the Review Board for the Research University Infrastructure Act project certifications. CHE staff assists by certifying non-state matches and preparing each project certification for subsequent approval by JBRC and the S.C. Budget & Control Board.

Higher Education Excellence Enhancement Program: The appropriate processes for collecting necessary program data and for conducting an audit function as required have been implemented as part of on-going program management. **Status:** *CHE will continue to administer the Higher Education Excellence Enhancement Program per S.C. Code, 2-77-10, et seq, as required.*

- c) CHE will manage the State's participation in the Southern Regional Education Board (SREB) programs including the Academic Common Market, the Contract Programs in Veterinary Medicine and Optometry, the Electronic Campus, and new programs as these may become available. **Status:** The Academic Common Market program and the SREB Contract Programs remain in high demand. CHE certified 161 state residents for Academic Common Market programs, and processed 44 applications for the 31 available freshman contract seats in Veterinary Medicine and Optometry. Both the Contract Programs and the Academic Common Market continue to be administered by CHE in partnership with the SREB.
- d) CHE will manage the state-supported scholarship, grant, and loan programs (Palmetto Fellows, LIFE, S.C. HOPE, S.C. Need-based Grants, Lottery Tuition Assistance, and the National Guard Tuition Repayment and College Assistance programs) and provide information about program participation. *Status:* CHE continues to administer the state-supported scholarship, and grants programs. These programs provided in excess of 115,417 scholarships and grants to South Carolina students as of FY 2011-12. For all programs, CHE continue to use a variety of media to provide information about the programs in order to expand public/student awareness of eligibility requirements. Information regarding state scholarship programs and federal financial aid was provided through CHE's website and SC CAN GO website. Additionally, during the

year, CHE staff participated in college information sessions and financial aid workshops held at middle schools, high schools, higher education institutions, state agencies, and non-profit organizations throughout the state in order to reach students, parents, guidance counselors, and school administrators. CHE staff also held statewide workshops for financial aid representatives, admissions officers, and student personnel administrators. Additional information on the state's scholarship/grant programs and the S.C. National Guard College Assistance Program is found in this report under Section III, Elements of Malcolm Baldrige Award Criteria, Category 7, Results.

- 2) CHE will continue efforts undertaken through the federally-funded Gaining Early Awareness and Readiness for Undergraduate Programs (GEAR UP) to promote early awareness and participation in post-secondary education among low-income and underrepresented groups. **Status:** CHE staff continued this work during the year. Additional program details are found in the "Results" section of this report. CHE was awarded a seven year GEAR UP Grant from the US Department of Education for 2011 2018 to provide academic assistance for 3,689 low-income students in 24 middle schools along the I-95 corridor in preparation for postsecondary education.
- 3) CHE continues to carry out activities implemented under the federal College Access Challenge Grant (CACG) program. CHE was first awarded this grant on behalf of S.C. in fall 2009, and it provided approximately \$2 million over two years to support activities and programs relating to college awareness and access in S.C. **Status:** CHE staff continued implementing CACG activities during year two of grant implementation and met the program's maintenance of effort (MOE) requirements with the application of federal State Fiscal Stabilization Funds in order to receive the grant for the third year (2010-11). With the continued support of the Governor as the lead state entity for the CACG program, CHE staff submitted an application for the 2012 College Access Challenge Grant year along with a request to waive the MOE requirements for 2012 which were not met with respect to state funding levels of public higher education. As of this writing, it appears unlikely that the request will be granted. If it is not, S.C. will lose \$2 million in CACG funds for the 2012 year but will be able to re-apply for the funds in subsequent years. See Section 7a. for additional program details.
- 4) CHE will ensure that required reports and publications such as the agency accountability report and institutional effectiveness report which must be submitted to the S.C. General Assembly are completed and properly disseminated. CHE staff will conduct any necessary work to integrate legislative changes as applicable into CHE's policies and procedures. **Status:** CHE staff completed and disseminated all reports as required and accomplished work to integrate legislative changes into CHE policies and procedures as applicable.

Key Strategic Challenges

As the coordinating board for S.C.'s 33 public institutions of higher learning, CHE is responsible for serving a dual role within state government, acting both as an advocate for higher education and an oversight entity on behalf of the General Assembly. These dual roles present a key challenge. The agency must work with its stakeholders in ensuring an appropriate balance between regulatory and advocacy functions. CHE works to promote quality, access, and efficiency while balancing advocacy, stewardship, and accountability. CHE's primary value to the state lies in the benefit of having an entity responsible for bringing to light and working through myriad issues to assure a balance between student and taxpayer interests and institutional policies, aspirations, and needs. CHE is challenged in accomplishing its mission with limited resources and the lack of incentive funds to bring together stakeholders to implement collaborative initiatives.

Budget cuts since the economic downturn at the end of FY 2007-08 have taken their toll leaving CHE with reductions nearing half of the previous staffing and funding levels. With the reductions in available resources, CHE has and continues to look very critically at how functions are performed. Every process is being reviewed continuously for potential efficiencies. CHE has employed restrictions on purchasing, travel and hiring. As a result of reduced staffing, the workload of existing staff has increased and staffing duties and responsibilities have been reassigned as part of efforts to address the reductions. The present fiscal situation and actions necessary to address the reductions continue to impact staff morale. As would be expected, the reduced staffing levels are not ideal and result in lost opportunities as CHE works to carry out its mission as effectively as possible.

The primary barriers to functioning at optimal levels have included: major cutbacks in state funding, reductions in staffing, inability to fill vacated positions, increases in staff workload, turnover in key staff positions (including this past year in February the departure of the Executive Director), travel constraints, and constraints on the ability to provide for appropriate technology support. CHE appreciates the state's current budget situation but will continue to seek necessary state support to carry out mission critical responsibilities. CHE expects to seek funds in the coming year to address critical staffing shortages.

With the incoming Governor, CHE saw significant turnover in its board members in 2011 as several new appointments were made to replace board members who had been serving in expired terms. In spring/early summer of 2011, over half of CHE's board members were newly appointed. With many of the board members in carry over status, additional changes may be forthcoming. Additionally, a fifteenth member, who has yet to be appointed, was added to CHE's board to represent the new 7th Congressional District. In February 2012, CHE's Executive Director resigned and a search process has been initiated. It is not expected that a permanent director will be hired until late in FY 2012-13 or the beginning of FY 2013-14. The position is currently being carried out by an existing CHE senior staff member. Changes in board membership and staffing leadership require a renewed focus on planning and professional development activities.

CHE will continue to explore its operational requirements to ensure the agency's mission is carried out most efficiently and effectively to the extent that resources allow. The agency remains appreciative of the state's budget situation and recognizes that the state continues to face funding constraints and will continue to do so in the foreseeable future. CHE budget recommendations advocated for FY 2013-14 will again reflect these constraints but recognize the importance of higher education to the state's competitiveness and economic success.

In the upcoming year, CHE will continue to seek necessary support to maximize statewide capacity in higher education and to promote statewide programs to improve the quality and effectiveness with which higher education is delivered and to ensure accessibility of higher education opportunities for all eligible South Carolinians. Funding priorities will continue to be targeted to ensure adequate state operating support for higher education institutions and to provide for important collaborative statewide programs that will enhance the state's capacity in competing in the new economy (e.g., research initiatives, technology initiatives, and the statewide electronic library).

As funding becomes available, our top priorities for higher education will continue to be increased funding of core operating needs, including capital, for colleges and universities, increased need-based grant funding to the greatest extent possible, recurring support for the state's higher education electronic library, PASCAL, and restored funding of other statewide collaborative programs such as the SmartState Program. CHE will also continue to support funding of student financial aid programs including necessary funding increases to continue SREB contract programs and to fully funding the state's scholarship and grant programs

including the S.C. National Guard College Tuition Assistance Program. In addition, CHE is examining the effects of program reductions and will seek as appropriate support for mission critical programs and those that will help S.C. successfully achieve the Action Plan goal of making the state a leader in educational attainment so as to improve the state's economic outlook and future prosperity. As stated previously, CHE also expects to seek support to address key staffing shortages critical in fulfilling the agency's mission. Should new initiatives affecting CHE's responsibilities be advanced, staffing support and resources will be a necessary consideration.

Use of Accountability Report to Improve Organizational Performance

CHE uses the agency accountability report as a tool for planning and assessing progress in carrying out CHE's mission and achieving its goals and objectives. The report also serves to pull together in a single reference document descriptions of CHE's operations.

Section II - Organizational Profile

Major Products and Services and Delivery Method

The major programs operated by CHE fall within the structure of the divisions as described on pages 17-18 and illustrated through the organizational chart on page 19. As reported elsewhere in this report, CHE relies heavily on staff work with key constituencies in policy development and in communicating necessary regulatory requirements. CHE maintains a website with readily accessible information as to the scheduled CHE activities and in regard to higher education information and data. Relevant data and descriptions of specific programs of CHE are also found in the *Results* section of this report.

Outlined below are the major programs and functions of CHE categorized broadly into four areas including: Advocacy and Coordination, Information, Accountability, and Administration.

Advocacy and Coordination

- Promote statewide higher education action planning and policies to optimize the
 efficiency and collaboration with which S.C. colleges and universities are meeting state
 needs including conducting work necessary to implement the Action Plan for higher
 education in S.C. which was released in March 2009.
- Serve as a higher education advocate in supporting statewide initiatives and promoting
 and securing funds for needed programs including: higher education operational and
 capital funding, merit-based and need-based student aid, research initiatives, statewide
 academic electronic library, statewide licensing agreements, state procurement
 contracts, and state planning issues.
- Promote cooperation and collaboration in coordinating efforts to address issues affecting the states' citizens such as: access and equity, campus safety, higher education awareness and readiness programs for K-12 students, and a seamless K-20 education system.
- Provide direction at the state-level in the area of academic quality by developing state-level policies and best practices guidance for such items as: minimum admissions standards, dual enrollment, transfer and articulation, program productivity, remedial education, quality standards for professional development courses for teachers, post-tenure review, and annual review of faculty.

Information

- Provide statewide oversight and coordination for a higher education database necessary
 to respond to federal and state reporting requirements, legislative and citizen inquiries,
 and to study, monitor, and report on higher education issues such as those related to
 enrollment, student aid, program offerings, faculty, and facilities use and maintenance.
- Provide pertinent information about higher education to parents and students and to promote access to higher education.
- Make recommendations by means of data collection, research, and studies to the Governor, the Budget and Control Board, and the General Assembly regarding policies, roles, operations, and structure of S.C.'s higher education institutions.

Accountability

- Serve in a consumer advocate role by assuring accountability of public higher education institutions through, for example, performance funding, institutional effectiveness, facilities management, and data verification or audit functions of programs.
- Ensure institutional and program quality of S.C.'s public institutions through reviewing and approving institutional mission statements, reviewing and approving new academic programs and evaluating existing degree programs, reviewing admission standards and compliance with the state's English-language Fluency Act, and reviewing minimum undergraduate admissions standards for in-state and out-of-state students.
- Serve in a consumer protection role by carrying out the responsibilities for evaluating and licensing educational providers of higher education programs that desire to provide higher education programming in S.C. or to recruit S.C. residents.

Administration

- Oversee state merit-based and need-based scholarship, grant, and loan programs including Palmetto Fellows, LIFE, S.C.HOPE, Lottery Tuition Assistance, Need-based Grants, S.C. National Guard Student Loan Repayment, S.C. National Guard College Assistance Program, and other student aid programs such as the SREB contract programs in Veterinary Medicine and Optometry and the SREB Doctoral Scholars Program.
- Administer and provide early awareness and outreach programs to increase awareness of higher education, provide coordinated support, including mentoring, tutoring, college and career exploration and planning, informational workshops, parent/guardian and guidance counselor meetings, and financial aid information through the state's the federal College Access Challenge Grant program, the federal Gaining Early Awareness and Readiness for Undergraduate Programs (GEAR UP), College Goal South Carolina (College Goal Sunday), and Go Alliance partnership with SREB.
- Administer and increase adult participation in higher education by building a
 "Knowledge Network" system that ties literacy, adult education, workforce training, and
 college preparation into a coherent whole, provides coordinated support, including
 mentoring, tutoring, college and career exploration and planning, informational
 workshops, college admissions procedures, and financial aid information through the
 state's Carolina Certificates initiative.
- Oversee other state lottery-funded programs including the SmartState Program, the S.C. Higher Education Excellence Enhancement Program, and the Technology Incentive Funds program for public colleges and universities.
- Oversee and administer other state and federal programs (in addition to those already mentioned) affecting S.C. higher education including:

- The S.C. eCourse Alignment Program and the transfer and articulation webbased project called SC TRAC which was initiated under the EEDA to improve and promote seamless educational transitions from high school to institutions of higher education.
- Higher Education Excellence Enhancement Program (HEEEP);
- Statewide Access and Equity Program to include monitoring implementation and evaluating the effectiveness of programs designed to provide underrepresented populations with access to higher education programs;
- Governor's Professor of the Year Award Program and Service Learning Awards;
- The Veterans Education and Training Program in which the state acts on behalf
 of the federal government to evaluate educational/vocational institutions and
 training establishments where veterans and dependents eligible for veteran's
 educational benefits can achieve either an educational, professional or vocational
 objective;
- Other Southern Regional Education Board (SREB) Programs such as Electronic Campus.

Key Customers and Their Key Requirements/ Expectations

As a coordinating board for higher education, CHE provides services to the public, colleges and universities, the State Legislature and Governor, other state and private entities, and the federal government. CHE administers several federal and state programs, provides services to institutions of higher education, develops and administers policies, and serves in dual roles of responsibility to the legislative and administrative branches of state government as both an advocate for higher education and intermediary for accountability of the state's public colleges and universities.

In fulfilling these roles, and in accordance with its mission, CHE serves three primary customer groups: the citizens of the state, the General Assembly, and the public colleges and universities. In order to meet most effectively the needs of these customer groups, CHE and its staff are organized along functional lines into the following divisions: Academic Affairs & Licensing; Finance, Facilities, and Management Information System; Student Services; and Planning and Access. Customers are also served by staff responsible for coordinating communications efforts, governmental relations, and administrative functions.

Other Key Stakeholder Groups

CHE also interacts regularly with other key stakeholders whether it is in policy development or constituent services. Key among these are the K-12 community and the business community. Focus on taxpayer interests and student concerns are also vital to the agency's mission and service.

Key Suppliers and Partners

In its role as a state-level coordinating board, CHE's key suppliers provide needed data and information used by CHE in fulfilling its advisory, advocacy, and accountability roles for the state. Key suppliers of information and data include the public colleges and universities, private colleges, and the K-12 community. For example, public institutions provide data critical in determining the resource needs for the institutions as well as student enrollment and other institutional data necessary for required federal and state reporting purposes. Reported data are used for multiple purposes by CHE in carrying out its responsibilities such as data reported to

determine critical resources are also used in the process of evaluating both existing and proposed academic programs. Student-specific information that is reported by public and independent colleges enable CHE to administer the scholarship and grant programs as well as respond to data requests and analyze trends for policy development. Data from the K-12 community, including information from middle and high schools, students, and parents, provides CHE with information and feedback to ensure the effectiveness of our higher education awareness programs.

CHE also uses external firms for the development, production, and dissemination of program materials for the higher education awareness programs (e.g., HEAP, GEAR UP, College Goal South Carolina, SC CAN GO website, Go Alliance, and the S.C. On-line Application and Resources [SCHOLAR]). During the first stages of development for HEAP and GEAR UP, CHE evaluated several alternatives for developing program materials in-house as compared to utilizing external organizations. CHE has consistently found that the expertise and technology needed to address the particular aspects of these programs are best provided by external services. The technical aspects of SCHOLAR (a web-based application that enables students to apply online to one institution or several institutions at once and import the application(s) directly into the college or university database) require resources and expertise that are more efficiently provided through external resources, and CHE has relied on an external supplier for the operation and maintenance of this process.

Operation Locations

CHE's offices are located in Columbia at 1122 Lady Street, Suite 300. The agency's main telephone number is 803.737.2260 and its fax number is 803.737.2297. CHE's web address is www.che.sc.gov.

Number of Workforce

As of the end of FY 2011-12, CHE has a workforce of 31 full-time positions (30 classified and 1 unclassified positions), 4 part-time positions and 6 temporary grant/time-limited positions.

Regulatory Environment

CHE serves as the coordinating board for S.C.'s 33 public institutions of higher learning. Operating pursuant to §59-103-5, *et seq.* of the S.C. Code of Laws, as amended, CHE serves a dual role within state government acting both as an advocate for higher education as well as an oversight entity on behalf of the General Assembly. Regulations promulgated by CHE pursuant to the State Code of Laws are found in Chapter 62 of the State Code of Regulations. Policies implemented by CHE in carrying out its legislated role and in administering programs are available from CHE's website at www.che.sc.gov. CHE also operates in accordance with applicable federal regulatory requirements for higher education programs and in regard to regulatory requirements pertaining to agency services and programs.

Performance Improvement System

CHE relies on internal and external feedback in improving its program and services. CHE will continue to work to formalize its performance improvement system to ensure efficient and effective channels for identifying and implementing improvement opportunities.

Organizational Structure

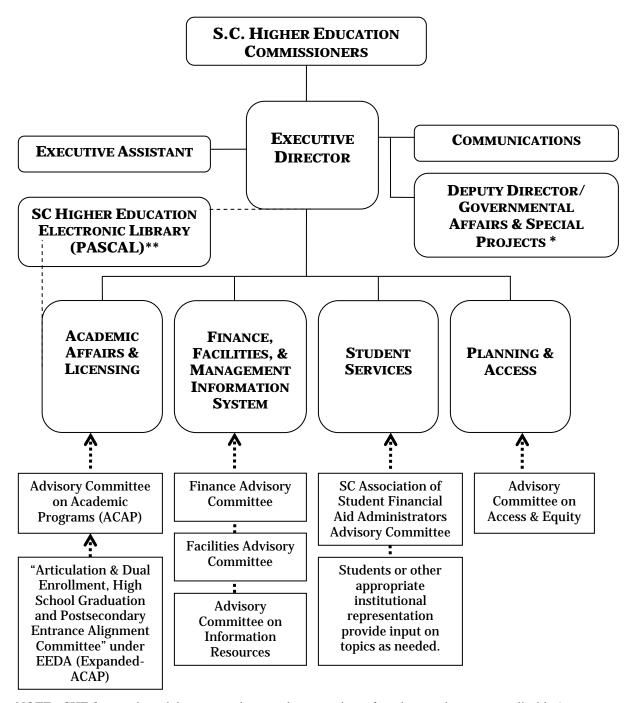
As illustrated in the organization chart found on page 19, CHE is governed by a board of commissioners. CHE's board consists of 15 commissioners appointed by the Governor including: one at-large member appointed as chair, three other at-large members, seven members representing the Congressional Districts, three members representing the public higher learning institutions, and one member representing the independent higher learning

institutions. CHE's board was increased from 14 members to 15 in 2012 to include representation from the newly formed seventh Congressional District as a result of the 2010 redistricting. Appointees representing Congressional Districts are recommended by a majority of the senators and a majority of the members of the House of Representatives comprising the legislative delegation from the district, whereas the remaining appointees are recommended based on the advice and consent of the Senate. Commissioners serve four-year terms with the exception of the three public institutional trustees who serve two-year terms. All except the independent institution representative are voting members.

CHE conducts its business through the work of standing committees organized along the functional lines of Academic Affairs and Licensing, Finance and Facilities, and Student Services and Access and Equity. CHE's Chair, Vice Chair, and Committee Chairs make up the Executive Committee of CHE. The standing committees bring recommendations forward to the full CHE for consideration. The work of these committees, as described in the following paragraph, is supported by CHE staff that are assisted and informed by various advisory committees made up of institutional representatives.

An Executive Director oversees daily operations of CHE and its supporting staff. CHE staff is organized in divisions that provide support for the committees including Academic Affairs and Licensing; Finance, Facilities, and Management Information System; Student Services; and Planning and Access. Work of the divisions is also informed on a regular basis by formal and informal advisory committees comprised of institutional representatives. The directors of the divisions and the directors of Communications, Governmental Affairs and Special Projects along with the Executive Director make up the staff's Executive Management Team. CHE continues to serve as the fiscal agent for PASCAL and also as staff of the SmartState Program Review Board. A non-profit foundation, The S.C. Higher Education Foundation, continues to support CHE and the higher education community by raising private funds for use in supporting programs that are not possible within CHE's available state resources.

S.C. Commission on Higher Education Organizational Chart June 30, 2012



NOTE: CHE forms other advisory committees and requests input from its constituents as applicable (e.g., Business Advisory Council) to inform its work. The Council of Public College and University Presidents and the Council of Independent College Presidents also meet with CHE and aid in informing processes as necessary.

^{*}As of March 2012, also serving in capacity of Acting Executive Director. A search for the next permanent director has been initiated but hiring not anticipated until late FY2012-13 or beginning of FY 2013-14.

^{**}CHE serves as the fiscal agent for PASCAL.

Accountability Report Appropriations/Expenditures Chart S.C. Commission on Higher Education (CHE)

Base Budget Expenditures and Appropriations

		010-11 penditures		011-12 penditures	FY 2012-2013 Appropriations Act (2)		
Major Budget Categories	Total Funds	General Funds			Total Funds	General Funds	
Personal Service	\$2,795,448	\$1,559,484	\$2,692,592	\$1,483,877	\$1,616,640	\$1,235,397	
Other Operating	\$1,269,379	\$358,746	\$1,350,791	\$307,555	\$383,582	\$264,083	
Special Items (1)	\$333,729,005	\$115,781,328	\$304,349,431	\$106,489,933	\$350,041,904	\$106,026,745	
Permanent Improvements	\$0	\$0	\$0	\$0	\$0	\$0	
Case Services	\$0	\$0	\$0	\$0	\$0	\$0	
Distributions to Subdivisions	\$0	\$0	\$0	\$0	\$0	\$0	
Fringe Benefits	\$754,769	\$422,214	\$742,188	\$406,135	\$554,915	\$370,331	
Non-recurring	\$3,969,077	\$160,768	\$137,820	\$68,910	\$0	\$0	
Total	\$342,517,678	\$118,282,540	\$309,272,823	\$108,756,410	\$352,597,041	\$107,896,556	

⁽¹⁾ Special items include scholarships, grant funding, programs administered by CHE, and other flow-through programs. Expenditures reflect significant increases to sponsored scholarship programs which have been held harmless from budget cuts per statutory proviso and have been increased to provide for increases in eligible students.

Other Expenditures

Sources of Funds	FY 2010-11 Actual Expenditures	FY 2011-12 Actual Expenditures		
Supplemental Bills	\$0	\$0		
Capital Reserve Funds	\$0	\$0		
Bonds	\$0	\$0		

⁽²⁾ FY 2012-13 appropriations are as of July 25th.

Major Program Areas

Accountability Report Major Program Areas Chart S.C. Commission on Higher Education (CHE)

Program Number	Major Program Area	FY 2010-11 Budget Expenditures		FY 2011-12 Budget Expenditures			Key Cross References for	
and Title	Purpose							Financial Results*
		State:	\$3,856,866		State:	\$3,266,872		7.1-1, 7.1-2, 7.1-4,
		Federal:	\$1,871,285		Federal:	\$1,758,439		7.1-6, 7.1-7, 7.1-8,
	Operations	Other:	\$3,060,523		Other:	\$3,182,665		7.9 and 7.10
		Total:	\$8,788,674		Total:	\$8,207,977		
		% of	Total Budget:	2.6.%	% o	f Total Budget:	2.7%	
		State:	\$5,498,541		State:	\$5,255,609		7.1-5
	Flow-Through Funds	Federal:	\$2,858,044		Federal:	\$3,203,408		7.1-3
		(1) Other:	\$68,829,798		Other:	\$29,759,501		
		Total:	\$77,186,383		Total:	\$38,218,517		
		% of	Total Budget:	22.5%	% of Total Budget:		12.4%	
		State:	\$108,927,133		State:	\$100,233,929		7.1-3, 7.1-4, and
	Scholarship and	(2)Federal:	\$117,457		Federal:	eral: \$0		7.1-3, 7.1-4, and 7.6
	Grant	⁽³⁾ Other:	\$147,498,030		Other:	\$162,612,399		
	Programs:	Total:	\$256,542,620		Total:	\$262,846,328		
		% of	Total Budget:	74.9%	% o	f Total Budget:	85.0%	
	Total	State:	\$118,282,540		State:	\$108,756,410		
		Federal:	\$4,846,786		Federal:	\$4,961,847		
		Other:	\$219,388,352		Other:	\$195,554,566		
		Total:	\$342,517,678		Total:	\$309,272,823		

⁽¹⁾ The change in budget expenditures from FY 2010-11 to FY 2011-12 resulted from decreased matching distributions in the Endowed Chairs program of \$34 million.

⁽²⁾ Need-based grant paid out of stimulus funds.(3) Increase is a result of growth in scholarships.

Section III - Elements of Malcolm Baldrige Award Criteria

The concepts of evaluation and continuous improvement are present within CHE's operations and activities. Provided below are descriptions of the agency's use of the Malcolm Baldrige Criteria concepts and principles.

Category 1. Senior Leadership, Governance, and Social Responsibility

CHE is a 15-member lay board appointed by the Governor. CHE is responsible for the hiring of an Executive Director, who in turn is responsible for developing an appropriate staff and agency structure. CHE itself has a chair, appointed by the Governor, a vice chair, and representatives from Congressional Districts, institutional trustees, and the statewide citizenry. CHE uses a committee structure for the handling of business. An Executive Committee of CHE, including the chair, vice chair, and all committee chairs, provides specific direction to the Executive Director for activities and issues to be addressed by the staff. The staff is organized along the lines of CHE's committee structure.

More specifically, the Executive Director uses an Executive Management Team consisting of division directors. Each division includes professional staff and appropriate support staff to perform the related functions. The Executive Management Team serves as the planning and evaluative group for CHE staff. Agency staff has have input into CHE's activities through their respective division directors.

The Executive Director meets with the Executive Management Team regularly. In addition, the Executive Management Team meets with the full CHE staff routinely to discuss current issues and activities of CHE. Further, individual divisions also meet on a regular basis. These various meetings are designed to ensure the entire staff is aware of and involved in the activities of CHE. These meetings also provide a forum for the clear communication of the mission, vision, goals, and processes to achieve those goals throughout the entire organization.

The Director of Finance, Facilities & MIS manages the fiscal activities of the agency. The Director of Finance, Facilities & MIS is accountable to the Executive Director and the Board for the fiscal health of the agency. The legislature is responsible for determining legal and regulatory accountability of the agency by passing legislation and approving regulations.

Category 2. Strategic Planning

CHE relies heavily on strategic planning in all activities. CHE uses a planning retreat for Commissioners to evaluate the programs and direction of the agency and meets on a periodic basis with CHE's Executive Committee to review CHE initiatives and direction. New appointees participate in an extensive orientation process so they may become familiar not only with issues in the field of higher education, but also the pertinent issues and policy decisions facing CHE. CHE consults with institutional leadership and other stakeholders in higher education planning processes. CHE staff's Executive Management Team conducts periodic planning sessions and has regular team meetings to continuously evaluate the agency's activities.

CHE's planning activities are focused internally on the agency as well as externally on higher education. In order to implement higher education planning, CHE must gain consensus and support from the institutions, the executive and legislative branches, and other key state stakeholder and educational partners. In recent years, CHE has undertaken efforts to revitalize statewide strategic planning for higher education. CHE's Executive Director will continue work on agency planning and focus on implementing recommendations of the higher education Action Plan.

CHE's specific goals are articulated on an annual basis through the Executive Director's evaluation process and this Accountability Report. Goals are reviewed on a periodic basis by the Executive Management Team with respect to status and progress towards achievement. Status and/or completion are reported to CHE members as a component of the Executive Director's annual evaluation.

Strategic Planning – S.C. Commission on Higher Education (CHE)

	Strategic Flamming – 5.c. Commission on ringher Education (CITE)							
Program Number and Title	Supported Agency Strategic Planning Goal/Objective	Related FY 2011-12 Key Agency Action Plan/Initiative and Timeline for Accomplishing the Plans	Key Cross References for Performance Measures*					
Executive Director's Objective 1	1) Work in cooperation with institutions and other key stakeholders to create an education culture in S.C. and to implement recommendations advanced in the recently released Higher Education Action Plan.	Continue to work in concert with state efforts to implement the new Higher Education Action Plan. Continue to meet regularly with institutional presidents and other key stakeholders to make progress in planning and implementation efforts. (Ongoing)	No Chart					
Executive Director's Objective 2	2) Advocate for funding of institutional operating needs, cooperative initiatives for higher education (e.g., the statewide higher education electronic library), and student programs to promote the accessibility and affordability of higher education for the state's citizens, and for passage of a bond bill.	Coordinate and work with institutions to advocate for operating funding. Conduct work to develop recommendations to address funding issues for higher education institutions. Continue to advocate for and ensure success of statewide initiatives such as the electronic library. Continue to advocate for programs and funds to improve accessibility and affordability of higher education for the state's citizens. (Ongoing)	No Chart					
Executive Director's Objective 3	3) Strengthen CHE's relationship with key state partners including the Department of Education and the Department of Commerce as well as enhance and improve communications with all relevant stakeholders including, but not limited to, the Governor and General Assembly, institutions, students and their parents, the public, and business community.	The Executive Director will continue to improve institutional relations with CHE and to strengthen relations with other key constituencies including Commerce and K-12. Provide support in statewide educational and other related initiatives through participation in various statewide councils and task forces. Work in cooperation with key stakeholders in regard to the Education and Economic Development Act legislation. (Ongoing)	No Chart					
Executive Director's Objectives 4, 5, 6	4) Continue to provide for the efficient and effective management of programs and initiatives under the purview of CHE.	Programs under the purview of CHE are managed efficiently and opportunities to improve are recognized and implemented. (Ongoing)	See 7.1-1 through 7.1-10					

^{*}Key Cross-References are a link to the Category 7 – Business Results. These References provide a chart number that is included in the Results section of this document.

Category 3. Customer and Market Focus

CHE provides service to three primary customer groups: the citizenry of the state, the General Assembly, and the public colleges and universities. Each of these groups views higher education from a different perspective. One of the challenges faced by CHE is to consider all of these perspectives, which at times may be conflicting, in performing its various functions. CHE's primary opportunity to interact with each of these groups is through one of its regularly scheduled CHE meetings or through numerous committee meetings. These meetings, along with other contacts as discussed below, provide the mechanism for evaluating satisfaction among these customer groups.

The citizenry of the state has a variety of means for addressing CHE. Citizens can contact CHE directly, either through board members or the staff, with issues or concerns that they would like to see considered. Citizens also can provide input indirectly into CHE activities through either the General Assembly or the colleges and universities. CHE outreach efforts around the state including scholarship and grant informational meetings at middle and high schools, college fairs, guidance counselor workshops, and the Student Advisory Committee (with members ranging from 10th grade to college sophomores) allow for citizens and other stakeholders to interact with CHE staff. As an additional opportunity for citizens, CHE maintains a website with a variety of information, data, and links to related sites such as state colleges and universities. A page specifically designed for parents and students is also provided with relevant information and a link to an electronic application process that allows students to apply online to our state's colleges and universities. Each division of CHE maintains information relevant to its programs. For example, Student Services provides information about scholarship and grant statistics, applying for federal and state financial aid, residency requirements, and scholarship/grant recipient demographics. Academic Affairs includes a summary of available degrees, information on academic policies such as those related to dual enrollment or transfer and articulation, as examples, and information on the Academic Common Market (SREB program that provides instate tuition to students attending certain programs in other states). Planning and Access includes information about access opportunities into higher education for the historically underrepresented population and the non-traditional student (adults. Finance, Facilities, and MIS includes information on the Mission Resource Requirement, Performance Funding, and the higher education data system (CHEMIS) and data reports. CHE's webpage details staff and committee information and includes numerous opportunities for communication directly to staff via e-mail.

The General Assembly works with CHE in the following manners: directives through legislation, contact directly with appointed Commissioners, or contact (directly or through legislative staff) with CHE staff. CHE maintains a legislative liaison charged with monitoring and providing coordination with this customer group. Certain other staff members whose areas of responsibility may relate to legislative activity also work with this customer group. These interactions with the General Assembly occur both formally and informally. Budget presentations to the House and Senate committees, legislative hearings on pending legislation, and informational presentations to *ad hoc* committees are a few of the formal interactions. Other formal assistance is provided by CHE staff in reviewing pending higher education legislation as requested by the State's Budget Office to determine the fiscal impact to higher education. Informal opportunities occur through information requests from individual senators and representatives, working with Legislative staff in preparing material for consideration, or serving as a resource during staff research of pending issues and discussions.

The public colleges and universities work closely with CHE and its staff. The first area of interaction is the membership of CHE itself. With the passage of Act 137 of 1995, CHE membership was modified to include institutional representation. Effective July 1, 1996, three members were appointed to represent the different sectors of institutions. The members are

trustees from each of the following sectors: public senior research institutions, four-year public comprehensive institutions, and the technical colleges. Institutions have additional input into CHE activities through advisory committees. Each functional area of CHE has one or more advisory committees including representation from every public four-year institution and selected representatives from the public two-year institutions. These advisory committees provide valuable discussion and recommendations to CHE staff. Often, the recommendations of these committees are made directly to CHE, with the support of CHE staff. Institutions have further access to CHE through direct requests. All institutional requests, ranging from academic program approvals to facilities improvements to budget requests, are made to CHE after appropriate analysis by the staff. Another key path of communication between the institutions and CHE is through the Council of Public College and University Presidents. In recent years the Council has not met as a body; however, CHE seeks the input and advice of the presidents routinely through meetings and correspondence. The Executive Director of CHE meets with the presidents individually and collectively. Additionally, every August each of the presidents meets with CHE in open meeting to provide information about priorities and budget needs and discuss opportunities to work collaboratively with CHE and each other on identified priorities. CHE will continue its work to encourage and re-establish the more formal Council of Presidents and annual meetings with CHE.

Category 4. Measurement, Analysis and Knowledge Management

CHE has several activities that rely heavily on the use of data. CHE Management Information System (CHEMIS) maintains data collected from institutions relating to scholarship/grant awards, student enrollment, student completions, facilities, courses, and faculty. This system serves as the principal repository for data used in staff analysis of and decision-making about institutional and higher education issues and in responding to informational requests from CHE's various stakeholders. These data also provide the basis for CHE's determination of funding needs of higher education, the evaluation of performance of the state's colleges and universities, and allocation of appropriations. Program-specific data is gathered for the financial aid programs administered by CHE (including Palmetto Fellows, LIFE, S.C. HOPE, Two-year Lottery Tuition Assistance, S.C. Need-Based Grants and S.C. National Guard Loan Repayment and College Assistance programs) and for GEAR UP, HEAP, and the Access & Equity program.

In addition to the CHEMIS database, CHE also acts as the state-level coordinating body for the collection and submission of data for the Integrated Post-secondary Education Data System (IPEDS), which is maintained by the US Department of Education for the federal government. Much of the IPEDS data required for federal reporting is collected as part of the CHEMIS database, and CHE can use the reported data to provide information for the federal reports. Additional data reported by institutions are used to meet the national statistical requirements and also to provide CHE access to national comparative data. CHE is very cognizant of data requirements placed on institutions and works as much as possible to streamline data reporting requirements and eliminate unnecessary or duplicative reporting.

CHE uses the collected higher education data to inform policy recommendations and respond to requests for information. The accuracy of data is ensured by an audit process implemented for the purpose of maintaining reliable data reporting and institutional compliance with program requirements. CHE staff regularly communicates and informs institutions and others of reporting requirements. CHE staff is encouraged to keep up-to-date policy and procedure manuals so that information is readily accessible.

Category 5. Workforce Focus

As a state coordinating board, CHE's primary business focus is policy-oriented, rather than direct service or product delivery. As such, the people making up CHE and its staff are the most valuable asset of the agency. Only through attracting, educating, and retaining a quality staff can

the appointed CHE members be assured that they are receiving the best possible analysis and review of issues being considered. Of 41 CHE staff, excluding the contractual staff, as of fiscal year end, 5 have doctoral degrees, 13 have graduate degrees, 17 have baccalaureate degrees and 6 have associate degrees.

Along with the credentials the staff members bring to their positions, CHE provides opportunities for developing, enhancing, and refining skills. Courses available through the Budget and Control Board provide such opportunities. Annual conferences on programmatic areas ensure current knowledge of relevant issues. Several staff members are pursuing additional formal educational opportunities. Along with these opportunities, there exists an informal mentoring program provided by the more senior staff members. In short, CHE places a very high value on the quality of its human resources and recognizes the importance of continual development.

CHE continues to participate in The Urban League's summer internship program hosting a number of interns in each of the divisions over the summer. The program provides staff with an opportunity to mentor high school and college students. Additionally, CHE provides experiences for college interns as opportunities arise.

Category 6. Process Management

Each area and program provided through CHE operates with the assistance of one or more advisory committees. Also, all meetings of CHE, including advisory committees, are held as public meetings, thereby providing public access and accountability. Academic quality is an overriding principle in every educational environment. Higher education is no different. Each concept for a new or modified academic program offering goes through an evaluation by a committee involving institutional academic officers. All issues relating to state funding are discussed with institutional finance officers. Questions and considerations relating to student scholarship and grant programs are reviewed extensively with institutional financial aid officers. Assessment and performance evaluation issues are discussed with institutional research and/or institutional assessment officers. In each of these areas, and all others within CHE, processes are reviewed on a periodic basis to ensure both quality and efficiency, with input solicited from the participants, the business community, and other constituencies of higher education.

Category 7. Results

Provided on the following pages are a variety of data relating to CHE's programs and activities. These data are used within the respective programs as means of evaluating levels of activity, progress toward stated goals, or achievement of statewide objectives. All items presented relate to question 7.1, performance levels and trends for the key measures of mission accomplishment.

7.1-1, PRODUCTION OF ANNUAL REPORTS AND PUBLICATIONS PROVIDING INSTITUTIONAL DATA AND HIGHER EDUCATION FACTS AND FIGURES

Each year, CHE produces a number of reports and documents pertinent to higher education institutions, programs, and/or policies. A listing of annual and other CHE reports are available at http://www.che.sc.gov/New Web/Data&Pubs.htm. Recent special reports of note include:

March 2009 Action Plan (*Leveraging Higher Education for a Stronger South Carolina: Action Plan Implementation*) report of the Darla Moore School of Business, *The Economic Return on Investment in S.C.'s Education*, and status reports describing the activities specific to implementing the recommendations provided in the Action Plan are available at http://www.che.sc.gov/HigherEd ActionPlan.htm;

2003-2008 S.C. Centers of Economic Excellence (SMARTSTATE PROGRAM) Program Comprehensive Evaluation produced by the Washington Advisory Group, (see http://www.endowedchairs.org/SmartStateProgram Comprehensive Evaluation.pdf);

Retaining Graduates of S.C. Public Colleges and Universities, November 2007, (see http://www.che.sc.gov/Finance/CHEMIS/CHE SpecialReport 110207.pdf); and

Summary Report on S.C. Scholarships and Grants, 1988-2005, May 2007, (see http://www.che.sc.gov/StudentServices/ScholarshipsandGrantsReport.pdf).

Most CHE reports are accessible online or available by contacting CHE staff. Two of the more significant annual reports of institutional data are listed below:

- CHE produces annually the *S.C. Higher Education Statistical Abstract*. Now in its 33nd year, this report contains the latest facts and figures for our state's higher education system. Current and past years' reports are available at http://www.che.sc.gov/Finance/Stat.htm. CHE also produces a *Higher Education Facilities Abstract on S.C. Public Colleges and Universities*. The 2011 version is found at http://www.che.sc.gov/Finance/Abstract/Abstract-2011-ForWeb.pdf .Other higher education statistics are published online and accessible at http://www.che.sc.gov/New_Web/Data&Pubs.htm.
- CHE produces annually a report entitled, *A Closer Look at Public Higher Education in S.C.:*Institutional Effectiveness, Accountability, and Performance, to meet its legislated mandate per S.C. State Code §59-101-350. This report is submitted each January to the Governor's Office and General Assembly. Prior to 2006, this report served as the agency accountability report for each of the state's 33 public higher education institutions. The report pulls together data from the Performance Funding process, institutional assessment activities, and other required reporting as legislated. See http://www.che.sc.gov/New_Web/Rep&Pubs/ACL.htm for the present and past reports. The report has not been published annually since 2009 due to a budget proviso that deferred reporting in light of the state's economic situation. The proviso remains in effect and the publication will not be produced in 2013.
- CHE produces annually a report entitled "SmartState Program Annual Report to the S.C. General Assembly and the S.C. Budget & Control Board," which reports on the accomplishments of and job creation generated by the SmartState Program. (See www.endowedchairs.org/2011 SmartState Program Annual Report.pdf)

7.1-2, DATA SUPPORT ACTIVITIES FOR HIGHER EDUCATION

Another key responsibility of CHE is the collection and management of higher education data and information. CHE developed and supports a data management information system known as CHEMIS. CHE staff use the data regularly in responding to questions regarding S.C.'s higher education system. See Section 4 (i.e., Category 4, Measurement, Analysis and Knowledge Management) for additional details. During the year, staff responds daily to routine requests as well as numerous special requests that are outside of regular reporting and/or readily available data reports.

7.1-3, SCHOLARSHIP AND GRANT PROGRAMS

CHE is responsible for administration of the majority of higher education scholarship and grant programs made available by the General Assembly. S.C. provides funding for several undergraduate scholarship programs to S.C. residents. Three programs (Palmetto Fellows, LIFE, and S.C. HOPE) are merit-based programs. Students must meet criteria based on grades, class rank, and/or college entrance exam scores to earn merit awards and on grades for continued eligibility. Another program, Lottery Tuition Assistance, provides funds for students at two-year institutions enrolled in degree programs. The state also supports need-based student aid programs. These programs provide funds to students based on their need. The need-based programs (CHE Need-based and S.C. Tuition Grants) include funds provided to CHE to disperse

to public and independent institutions. Need-based grant funding for independent institutions is administered by the S.C. Tuition Grants Commission. Of the funds dispersed by CHE, approximately 17% goes to the independent institutions through the S.C. Tuition Grants program, which is managed by the S.C. Tuition Grants Commission. Unless specified, Tuition Grant dollars are not reflected in the information that follows. In brief, for the merit awards and lottery tuition assistance:

Palmetto Fellows requires that the student be a S.C. resident and attain a minimum 1200 SAT/ACT equivalent, a class rank in the top 6% (or for classes in which the top 6% is not a whole number, the next student), and a high school grade point average (GPA) of 3.5 based on the uniform grading policy (UGP). Alternatively, students may attain a 1400 SAT/or ACT equivalent and a high school GPA of 4.0 on the UGP. This award is provided for eight semesters provided students maintain eligibility. Students must be enrolled in four-year institutions. In 2007-08, a new initiative passed by the General Assembly was implemented that provides recipients beginning in the sophomore year with an enhanced award for majoring in math, science, engineering and health-related areas.

LIFE requires for initial eligibility at a four-year college/university that students be a S.C. resident and attain 2 of the following 3 criteria; 1) have a 3.0 high school GPA (based on the UGP) 2) attain a 1100 SAT/ACT equivalent or 3) class rank in the top 30% of their graduating class. This award is provided for up to eight semesters provided students maintain eligibility. Initial eligibility at a two-year college also requires that students be a S.C. resident and have a 3.0 high school GPA (based on the UGP). This award is provided for up to four semesters provided students maintain eligibility. The new initiative described above for Palmetto Fellows recipients for math, science, engineering and health-related majors were also implemented for LIFE Scholarship recipients attending a four-year institution.

S.C. HOPE requires that students be a S.C. resident and have a 3.0 high school GPA (based on UGS) be enrolled in a four-year institution, and not be receiving the LIFE or Palmetto Fellows Scholarship. The award is for the freshman year only. Students may become eligible for the LIFE Scholarship in subsequent years.

S.C. Need-based Grant provides additional financial assistance to residents who demonstrate a financial need at an eligible two or four-year institutions. Students must be degree-seeking and enrolled in a minimum of six hours to be eligible. Students must complete the Free Application for Federal Student Aid (FAFSA).

Lottery Tuition Assistance provides aid for eligible students at two-year institutions. Students must be degree-seeking and enrolled in a minimum of six hours to be eligible.

Students may not receive more than one of the merit awards or Lottery Tuition Assistance at the same time but may be eligible to receive need-based grant aid in addition to these awards. The table on the following page reflects some of the staff activity in regard to disseminating information and responding each year to student scholarship appeals. Subsequent tables and charts provide data on the state's scholarship and grant programs generally.

Table 7.1-3a, Staff Activity regarding Scholarship/Grant Awareness and Appeals

Staff Activity	FY 07-08	FY 08-09	FY 09-10	FY 10-11	FY 11-12
Number of events staff participated in to provide scholarship and grant program updates to students, parents, and guidance counselors and to increase awareness	33	40	10	10	12
Workshops hosted for financial aid representatives to review regulations and program changes to ensure proper administration	13	13	7	11	13
Number of student scholarship/grant appeals processed for which decisions were rendered	219	216	220	201	190

Table 7.1-3b, State Appropriations for Undergraduate Scholarship and Grant Programs

						As of FY 2012-13
	FY 2008-09	FY 2009-10	FY 2010-11	FY 2011-12*	FY 2012-13*	% by Fund Source
Palmetto Fellows (1) Total	\$42,277,240	\$42,277,240	\$49,386,667	\$49,386,667	\$49,886,667	100.0%
portion from State General Funds	\$10,786,212	\$10,786,212	\$17,895,639	\$19,109,427	\$19,109,427	38.3%
portion from Barnwell Revenues	\$1,213,788	\$1,213,788	\$1,213,788	\$0	\$0	0.0%
portion from Lottery Revenues	\$30,277,240	\$30,277,240	\$30,277,240	\$30,277,240	\$30,777,240	61.7%
LIFE (1) Total	\$156,288,989	\$156,288,989	\$173,136,362	\$171,890,285	\$172,390,285	100.0%
portion from State General Funds	\$71,032,307	\$71,032,307	\$76,900,892	\$65,335,669	\$65,154,048	37.8%
portion from Lottery Revenues	\$85,256,682	\$85,256,682	\$96,235,470 ⁽⁵⁾	\$106,554,616	\$107,236,237	62.2%
HOPE (2) Total	\$8,076,110	\$7,823,474	\$8,255,201	\$8,255,201	\$8,011,583	100.0%
portion from State General Funds	\$0	\$0	\$431,727	\$431,727	\$231,727	2.9%
portion from Lottery Revenues	\$8,076,110	\$7,823,474	\$7,823,474	\$7,823,474	\$7,779,856	97.1%
Sutotal Merit Programs (PF, LIFE HOPE)	\$206,642,339	\$206,389,703	\$230,778,230	\$229,532,153	\$230,288,535	100.0%
portion from State General Funds	\$81,818,519	\$81,818,519	\$95,228,258	\$84,876,823	\$84,495,202	36.7%
portion from Barnwell Revenues	\$1,213,788	\$1,213,788	\$1,213,788	\$0	\$0	0.0%
portion from Lottery Revenues	\$123,610,032	\$123,357,396	\$134,336,184	\$144,655,330	\$145,793,333	63.3%
Lottery Tuition Assistance (2-yr) (2) Total	\$47,000,000	\$47,000,000	\$47,000,000	\$47,000,000	\$49,100,000	100.0%
Need-based Grants (3) Total	\$29,669,393	\$25,131,566	\$23,631,566	\$23,631,566	\$27,631,566	100.0%
portion from State General Funds	\$10,786,212	\$10,786,212	\$10,786,212	\$12,000,000	\$12,000,000	43.4%
portion from Barnwell Revenues	\$1,213,788	\$1,213,788	\$1,213,788	\$0	\$0	0.0%
portion from Lottery Revenues	\$17,669,393 ⁽⁵⁾	\$11,631,566	\$11,631,566	\$11,631,566	\$15,631,566 ⁽⁷⁾	56.6%
portion from other funds		\$1,500,000 (6)				
Tuition Grants (4) Total	\$29,560,426	\$29,560,426	\$29,503,042	\$29,503,042	\$31,003,042	100.0%
portion from State General Funds	\$21,793,822	\$21,793,822	\$21,736,438	\$21,736,438	\$21,736,438	70.1%
portion from Lottery Revenues	\$7,766,604	\$7,766,604	\$7,766,604	\$7,766,604	\$9,266,604 ⁽⁷⁾	29.9%
TOTAL All Programs	\$312,872,158	\$308,081,695	\$330,912,838	\$329,666,761	\$338,023,143	100.0%
portion from State General Funds	\$114,398,553	\$114,398,553	\$127,751,218	\$118,613,571	\$118,231,640	35.0%
portion from Barnwell Revenues	\$2,427,576	\$2,427,576	\$2,427,576	\$0	\$0	0.0%
portion from Lottery Revenues	\$196,046,029	\$189,755,566	\$197,679,619	\$211,053,500	\$219,791,503	65.0%
P	1 ,,- ,-,-	\$1,500,000 (6)		, , , , , , , , , , , , , , , , , , , ,	1 , ., .,	

NOTE: The appropriations except as noted represent only initial program funds as provided per the Appropriations Act. State General Funds and Lottery Funds are included as are other funds such as Barnwell Nuclear Wast Facility revenues appropriated for the Education Endowment. The Education Endowment for higher education is required statutorily to be funded at \$24,000,000 annually should Barnwell revenues not be sufficient. As of FY 2011-12, the Education Endowment for higher education is funded wholly with State General Funds, and these funds are split equally between Palmetto Fellows and Need-based Grant programs.

- (1) For the Palmetto Fellows and LIFE programs, additional amounts above initial appropriations may be provided since these are "open-ended" programs and qualified students are provided the awards. For Palmetto Fellows and LIFE, the General Assembly passed legislation effective FY 2008-09 that provided additional stipends beginning in the sophomore year to recipients of Palmetto Fellows and LIFE who are majoring in identified math, science, engineering and health-related majors and increased the amount of the Palmetto Fellows award beginning in the second year for all
- (2) HOPE and Lottery Tuition Assistance for 2-Year Institutions began with the implementation of the Education Lottery in 2002.
- (3) For CHE Need-based Grants program a statutory provision requires that a portion of the available Need-based Grant funds each year must be allocated to independent institutions based on their share of full-time, in-state undergraduate enrollment in the prior fall. In fall 2011, the percentage enrollment share for the independent institutions was nearly 17%. See also note 4 regarding Tuition Grants.
- (4) Tuition Grants is a program managed by the SC Tuition Grants Commission and provides need-based grants to qualified students at SC's Independent Colleges and Universities. In addition to the allocations outlined here, Tuition Grants also receives a share of funds from the Need-based Grant program (Footnote 3).
- (5) Appropriations from excess unclaimed Education Lottery prize funds included; \$3,478,271 in FY 2007-08 and \$6 037,827 in FY 2008-09 for Needbased Grants and \$5,809,819 in FY 2010-11 for merit scholarships which is included here in LIFE. LIFE also includes surplus lottery funds of \$3,054,735 in FY 2010-11.
- (6) Other funds include non-recurring appropriations per Part 1B provisos 90.19 and 90.21
- For FY 2012-13, amount inclusive of additional funds appropriated from FY 2011-12 lottery surplus including \$4 million for Need-Based Grants and \$1.5 million for S.C. Tuition Grants.

Other: Student financial aid incentive programs for SC National Guard members are not reflected here. As of 2007, a college assistance program was made available to Guard members in lieu of a prior loan repayment program for Guard members. The loan repayment program is being phased out as of 2007 and was closed to new participants with the passage of the college tuition assistance program. The college assistance program is appropriated \$1.7 million in lottery funds in FY 2011-12.

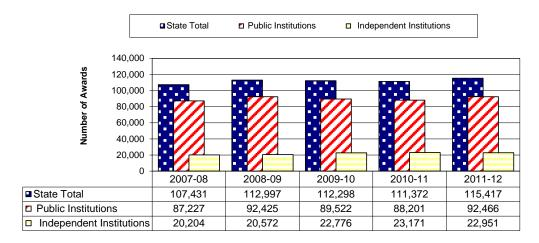
Source: Data are from appropriation acts and www.budget.sc.gov for balance of excess unclaimed prize funds at year-end. Note FY 2008-09 includes the 2008 Rescission Bill (H.5300, Act 414) enacted 11/7/08.

rev. 9/17/12

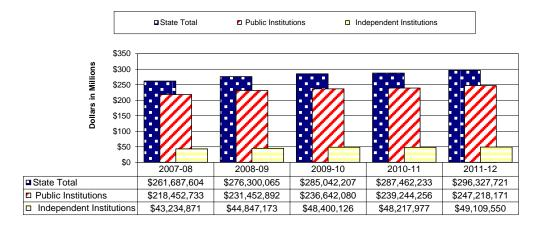
^{*} Beginning year appropriations and additional funds may be appropriated for the open-ended programs (Footnote 1). Merit programs have been fully funded to date with regard to anticipated program needs.

Graph 7.1-3c, Annual Awards for State Undergraduate Scholarship and Grant Programs Type Institution (Public or Independent) by Year, FYs 2007-08 – 2011-12

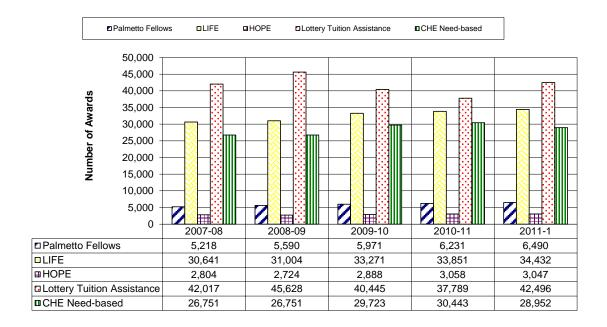
Number of Undergraduate Scholarships and Grants (Palmetto Fellows, LIFE, HOPE Lottery Tuition Assistance, and CHE Need-based Grants)



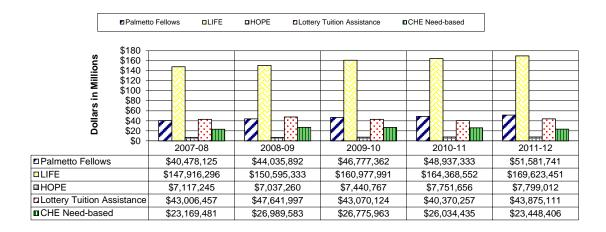
Total Dollars Awarded in Undergraduate Scholarships and Grants (Palmetto Fellows, LIFE, HOPE Lottery Tuition Assistance, and CHE Need-based Grants)



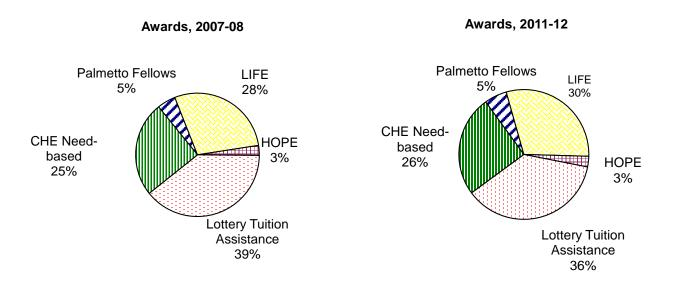
Graph 7.1-3d, Scholarship Awards by Program, Fiscal Years 2007-08 - 2011-12



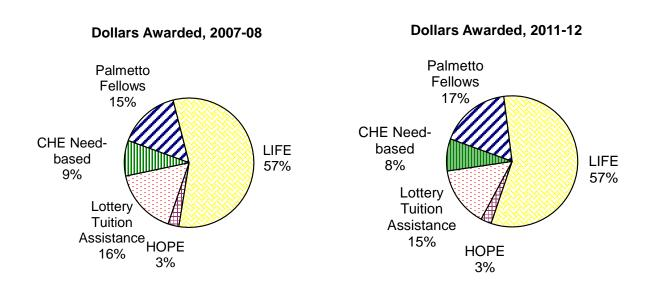
Graph 7.1-3e, Scholarship Dollars Awarded by Program, Fiscal Years 2007-08 - 2011-12



Graph 7.1-3f, Percent of State Undergraduate Scholarship and Grant Awards by Program, Fiscal Years 2007-08-2011-12

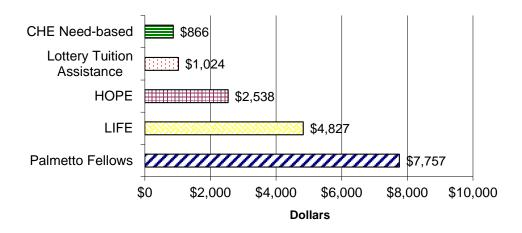


Graph 7.1-3g, Percent of State Undergraduate Scholarship and Grant Dollars Awarded by Program, Fiscal Years 2007-08 – 2011-12

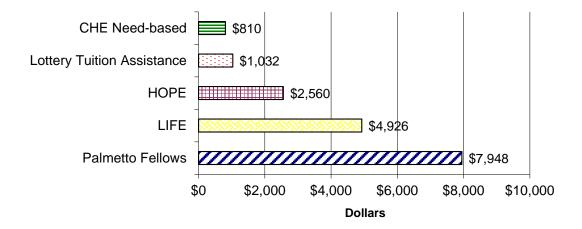


Graph 7.1-3h, Average Award Amounts by Program, Fiscal Years 2007-08 – 2011-12

Average Awards by Program, 2007-08



Average Awards by Program, 2011-12



*In 2008, Enhancement Awards for eligible Palmetto Fellows and LIFE recipients were implemented. The enhancements provide additional funds to qualified recipients majoring in eligible math/science/engineering programs beginning in the sophomore year. For Palmetto Fellows, the award for all was increased from \$6,700 to \$7,500 in the sophomore year and up to an additional \$2,500 is available for eligible math/science/engineering majors. For LIFE, the enhancement available in the sophomore year increased the award from \$5,000 to \$7,500 for qualified recipients. (See also description on page 28.)

Table 7.1-3i, S.C. National Guard Student Loan Repayment Program

Act 41 of 2001 authorized the development of the S.C. National Guard (SCNG) Student Loan Repayment program. CHE, in consultation with the S.C. Student Loan Corporation, developed this loan repayment program for providing incentives, by repayment of eligible student loans, for enlisting or remaining a minimum of six years in either the S.C. Army or Air National Guard in areas of critical need. CHE, along with the SCNG, administers this student loan repayment program. Below is a chart of the program to date.

Legislation passed during the 2007 Session (Act 40 of 2007 enacted June 4, 2007), closed the SCNG Student Loan Repayment Program effective fall 2007. The program was replaced with a tuition assistance program for the SCNG. The SCNG College Assistance Program (SCNG CAP) provides financial incentives (tuition reimbursement) for enlisting or remaining for a specified time in the SCNG. The changes made to this program were sought by the SCNG in order to improve educational incentives for guard members. The efforts of the SCNG were supported by CHE. CHE and the SCNG worked during FY 2007-08 to implement this new program. (See following page for additional information.) All obligations for student loan repayment for SCNG members participating prior to fall 2007 will be met. Any remaining program funds are redirected for SCNG.

	New Funds Available (Note 1)	New Funds Obligated (Note 2)	New Number of Awards	Payment on Awards	Aggregate of Payments	Aggregate Number of Awards
FY2007-08	n/a	n/a	n/a	\$289,658	\$867,798	696
FY 2008-09	n/a	n/a	n/a	\$226,748	\$1,094,546	696
FY 2009-10	n/a	n/a	n/a	\$73,785	\$1,168,332	696
FY 2010-11	n/a	n/a	n/a	\$30,278	\$1,198,610	696
FY 2011-12	n/a	n/a	n/a	\$18,000	\$1,216,610	696

Note 1: Funds available are the annual appropriation, less CHE administrative fees, plus interest on the fund. Funds available are also subject to increase when a Guard member does not fulfill his/her obligations to qualify for payment. Although funds were appropriated to the Student Loan Repayment Program these funds were used for the National Guard new tuition assistance program. Beginning FY 2007-08 new participants were no longer accepted into the Loan Repayment program.

Note 2: Funds obligated are based on an award of either \$9,000 or \$18,000 to repay student loans on a future date. The Guard member must meet certain military service obligations over a two- to six-year period from inception. The earliest any partial payment of an award can occur is on the first anniversary of the award.

N/A programs ended to new participants in FY 2007-08 and there are no new obligations. In FY 2007-08, S.C. Code Section 59-111-75, as amended, relating to the Student Loan Repayment Program for members of the National Guard serving in areas of critical need, so as to provide that the SCNG Student Loan Repayment Program may not accept new participants, to provide that members of the SCNG who have received loans before the 2007-08 academic year may continue to receive their loans and have their loans forgiven, and any funds remaining in the Student Loan Repayment Program shall be transferred to the college assistance program.

Table 7.1-3j, S.C. National Guard College Assistance Program (SCNG CAP)

In 2007, the General Assembly created a new tuition assistance program for S.C. National Guard Members with the passage of Act 40 of 2007. (See also prior page.) In accordance with the program's authorizing legislation, S.C. Code of Laws, §59-114-10, et. seq., CHE in coordination with SCNG promulgated Regulations (R.62-250 – R.62-263) during FY 2007-08 for the administration of SCNG CAP consistent with statutory provisions. CHE, in consultation with the SCNG, administers the program. The program regulations provide for eligibility/commitment requirements for qualification for the tuition benefits; limitations on the amount of tuition assistance, qualifications for successful program participation in relation to the SCNG and successful school matriculation; the manner in which the benefits shall be disbursed and reimbursements made, if required, detail allowable administrative costs applicable to CHE; and that these benefits are subject to funds being appropriated by the General Assembly.

	Funds Available and Obligated(Note 1 & Note 2)	Number Of Awards	Payment On Awards (Note 3)	Aggregate Of Payments (Note 4)	Aggregate Number of Awards
FY 2007-08	\$3,122,728	394	\$ 997,351	\$997,351	3,941
FY 2008-09	\$1,803,381	921	\$3,148,574	\$4,145,926	1,315
FY 2009-10	\$1,794,520	1,130	\$3,823,419	\$\$7,969,345	2,445
FY 2010-11	\$1,787,147	1,186	\$4,108,994	\$12,078,340	3,631
FY 2011-12	\$1,775,318	1,203	\$3,849,273	\$15,927,613	4,834

Note 1: Funds available are the annual appropriation (to include supplemental funds), less CHE administrative costs as allowable, plus interest on the fund. Funds include any funds released when Guard member who is participating in the Student Loan Repayment Program does not fulfill his/her obligation to qualify for payment. The SCNG CAP program began FY 2007-08 with \$3,122,728 and with 394 awards.

Note 2: Funds obligated are based on the SCNG CAP benefits covering the cost of qualifying members of the National Guard attendance as defined by Title IV regulation, up to a maximum amount each award year. The maximum benefit for academic year 2012-2013 is \$9,000 (\$4,500 per term) for Air Guard members and \$4,500 (\$2,250 per term) for Army Guard members. Qualifying members of the National Guard may receive college assistance program benefits up to an amount equal to one hundred percent of college cost of attendance, provided, however, these college assistance program benefits in combination with all other grants and scholarships shall not exceed the cost of attendance at the particular institutions and the cumulative total of all college assistance program benefits received not exceeding eighteen thousand dollars.

Note 3: The FY 2011-12 amount does not include 2012 summer awards.

Note 4: Aggregate payments include all fund sources each year including funds that were appropriated to the Student Loan Repayment Program. Beginning FY 2007-08 new participants were no longer accepted into the Loan Repayment program and funds not obligated for this program are re-directed to SCNG CAP.

7.1-4, Program Participation, Southern Regional Education Board (SREB)

The Southern Regional Education Board (SREB) was founded more than 50 years ago specifically to help states improve and share resources in higher education. Today, SREB continues to organize and administer regional arrangements to avoid costly duplication and expensive development of new programs including the Academic Common Market which provides access to undergraduate and graduate programs in specialized areas by waiving the out-of-state portion of tuition. SREB data collection, SREB policy documents, comparative research, and publications on K-20 issues, as well as participation in several other programs, are benefits of S.C.'s membership in this 16 state consortium. CHE coordinates S.C.'s participation in higher education programs under the SREB. Data provided below include trends in student participation in programs made available through S.C.'s participation in SREB.

Table 7.1-4a, S.C. Students Participating in SREB Programs

Program	2007	2008	2009	2010	2011
N.C. School for the Arts ¹	-	-	3	3	2
Contract Programs for Veterinary Medicine and Optometry ² Note: reported Jan 1 to Dec 31 timeframe	-	-	119	121	123
Academic Common Market Program ³ Note: SREB reported Apr 1 to Mar 31 timeframe	109	134	142	161	106
Program	FY 2007-08	FY 2008-09	FY 2009-10	FY 2010-11	FY 2011-12
Doctoral Scholar Participants 4 (Total new and continuing students)	15	15	15	12	15

¹ North Carolina School for the Arts is a conservatory-based high school program that provides for the training of professionals in the arts. Through SREB contractual arrangements, students from S.C. are able to attend this school with tuition assistance. These numbers represent student participation in the N.C School for the Arts.

² Under the SREB Regional Contract programs for veterinary medicine and optometry, spaces are made available for S.C. residents at the in-state rate at five partnering institutions. Through this program, S.C. is able to maintain availability of these programs for our citizens while the state avoids the full expense of building and staffing these professional schools. Optometry programs for S.C. residents at in-state rates are made available at Southern College of Optometry and the University of Alabama. Veterinary Medicine programs are available at Tuskegee University, University of Georgia, and Mississippi State University. Through this contractual arrangement, students from S.C. are able to attend these professional programs with tuition assistance. These numbers represent student participation in the contract programs.

³ The SREB Academic Common Market was established in 1974 by SREB to share between states specified degree programs located at southern public colleges and universities through an exchange of students across borders at instate rates. As a cooperative agreement among states, the Academic Common Market seeks to eliminate unnecessary duplication of degree programs among states while supporting those programs which are able to serve additional students. The program allows residents of the 16 participating states (Alabama, Arkansas, Delaware, Florida, Georgia, Kentucky, Louisiana, Maryland, Mississippi, North Carolina, Oklahoma, South Carolina, Tennessee, Texas, Virginia, and West Virginia) to pay in-state tuition rates while enrolled in certain degree programs at participating out-of-state colleges and universities. Florida, North Carolina, and Texas participate at the graduate level only. Currently, S.C. institutions have made 84 programs available through the Academic Common Market, and S.C. residents have ACM access to 372 out-of-state programs. Numbers are new S.C. student's certified each academic year for participation.

⁴ The SREB Doctoral Scholars program provides financial assistance and academic support to minority students who are admitted to doctoral programs.

7.1-5, Access and Equity – Minority Participation in Public Institutions

South Carolina has done much to improve its educational system. At all levels, South Carolina has clarified expectations, promoted accountability and broadened access. The Commission on Higher Education's (CHE's) statewide Access and Equity (A&E) program has been a tremendous force in improving access to and equity within the educational system.

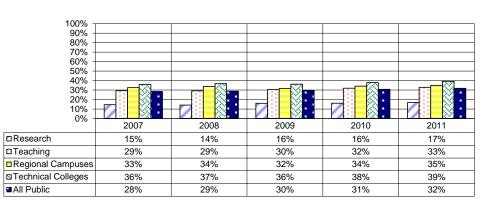
CHE provides statewide coordination to 33 public institutions in the areas of access & equity. Ensuring educational equity for all students and faculty in higher education is one of the primary goals of CHE. The vision of the A&E program is to achieve educational equity for all students and faculty in higher education. Minority enrollment should be at least proportional to the minority population in S.C. and minority graduation rates should be comparable to the graduation rates of other students. Progress in the recruitment and retention of minority faculty should be made to enhance diversity among those who convey knowledge to our students.

(From 1981 to 1986, <u>Era of Compliance</u>) - S.C. implemented a federally-mandated desegregation plan designed to: (1) enhance the state's public historically black colleges, (2) desegregate student enrollments at the state's baccalaureate degree-granting public colleges and universities, and (3) desegregate faculties, staffs, and governing bodies of all S.C. public colleges and universities. CHE adopted the *S.C. Plan for Equity and Equal Opportunity in Public Institutions of Higher Education*, which provided funds to support graduate and undergraduate scholarships, recruitment and retention programs to enhance the state's two public historically black institutions.

(In 1985, <u>Era of Commitment</u>), CHE approved guidelines for the A&E program. Implementation of the program allowed funds to be awarded to institutions with well-planned activities that (1) flowed from the institution's mission and addressed the recruitment and retention of minority students and employees, (2) met specific institutional requirements related to the characteristics of students and faculty, (3) were carefully conceptualized, and (4) were-linked to guidelines that emphasized the need to achieve campus climates and academic settings that encouraged participation and achievement by African American students.

Although state funds for the A&E program were vetoed in FY2010-11 and are no longer provided through CHE's budget, the A&E program remains a visible part of State activities. CHE recognizes the contributions of its A&E statewide program and individual institution's A&E programs have made. CHE will continue support and seek funding for statewide initiatives. Despite state funds for the A&E program being cut, institutions continue to support institutional A&E programs.

Graph 7.1-5a, Minority Enrollment in S.C. Public Colleges by Sector by Level, Fall 2007 – **Fall 2011.** The data in the three graphs that follow show trends for minority headcount enrollment including all students, undergraduate and graduate/first professionals. S.C.'s minority population as of 2011 Census is 35.9% as compared to 33.9% in 2000 (Source: 2010 Census Brief, Overview of Race and Hispanic Origin, C2010BR-02, March 2011).



Minority Enrollment - All Students

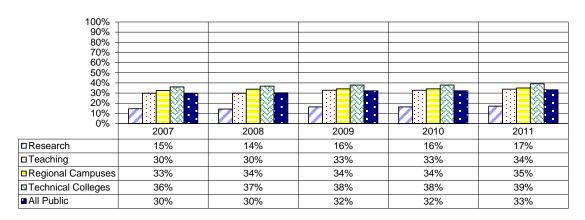
Fall Semester

(continued)

7.1-5a, Minority Enrollment in S.C. Public Colleges by Sector and Level

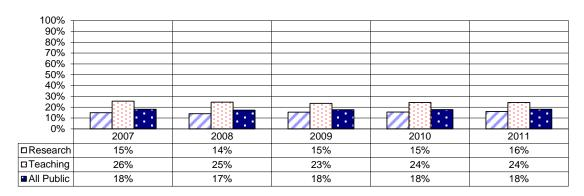
The following two charts display the percentage of minority headcount enrollment for undergraduate and graduate/first professional students for the fall semesters, 2007 - 2011.

Minority Headcount Enrollment - Undergraduates



Fall Semester

Minority Headcount Enrollment - Graduate and First Professional Students

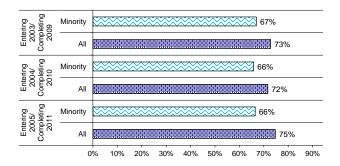


Fall Semester

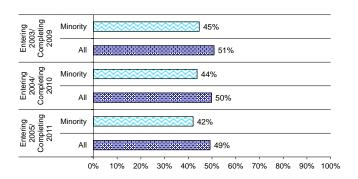
Graph 7.1-5b, Graduation Rates of Minority Students Compared to All Students by Cohort, S.C. Public Institutions by Sector

The charts below illustrate the graduation rate of minority students compared to all students at the state's four-year institutions (research institutions and comprehensive teaching institutions) and two-year institutions (two-year regional campuses of USC and technical colleges). USC Beaufort is excluded from comprehensive teaching as it recently transitioned from two- to four-year status. Graduation rates are measured by considering an incoming cohort of students and measuring the percent who graduate within 150% of their normal program time which is six years for baccalaureate degree programs and three years for associate degree programs. The data below are from IPEDS Graduation Rate Survey information and include rates for the three most recent cohorts for S.C. Public Colleges and Universities.

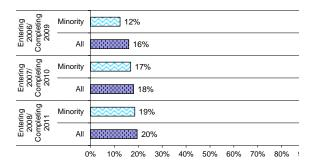
Graduation Rate in 150% of Normal Program Time Research Institutions (USC Columbia and Clemson)



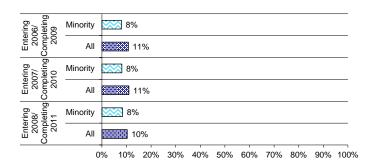
Graduation Rate in 150% of Normal Program Time Comprehensive Teaching Institutions



Graduation Rate in 150% of Normal Program Time Regional Campuses of USC



Graduation Rate in 150% of Normal Program Time Technical Colleges

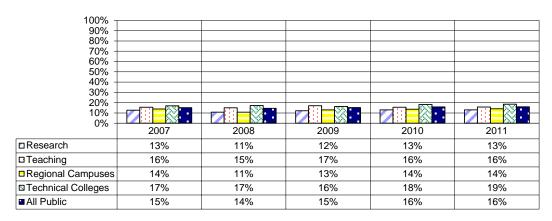


Graph 7.1-5c, Percent of Minority Faculty Teaching in S.C.'s Public Institutions, Fall 2007 - Fall 2011

The data in the chart below show the percent of those teaching in the fall who are minority. Data exclude graduate student teachers. Minority includes African American, American Indian/Alaskan Native, Asian/Pacific Islander and Hispanic. (Data as defined for Performance Funding Indicator 8C4, Percent of Minority Teaching Faculty.)

Minority Teaching Faculty

(Faculty include those teaching at least one credit course in fall, excluding graduate students)



Fall Semester

7.1-6, VETERANS EDUCATION AND TRAINING PROGRAMS

The Veterans Education and Training section functions as the **State Approving Agency** (SAA) for the State of S.C. The SAA is a part of the National Association of State Approving Agencies (NASAA), which is comprised of state agencies that have responsibility for the approval and training available through the GI Bill. The SAA acts on behalf of the Federal Government to evaluate educational/vocational institutions and training establishments. The SAA approves programs where veterans and those eligible for VA education benefits (under Title 38, US Code, Chapters 30, 32, 33, 35, 36, and Title 10 US Code, Chapter 1606 and 1607) can achieve quality training in either an educational, professional, or vocational objective. The focus of the SAA is the review, evaluation, and approval of quality programs under both the State and Federal criteria. Coordinators are assigned to various areas throughout the State and are responsible for a variety of duties. The area coordinators visit institutions and training establishments seeking initial approval to evaluate the appropriateness of the programs being offered and to ensure that these programs meet the standards of State and Federal guidelines. Area coordinators also evaluate curricula, training outlines, student training records, physical facilities, and equipment used in training programs. The coordinators, in evaluating institutions and programs, meet with faculty/trainers, administrators, and agency directors seeking a willingness to establish training approval for GI Bill recipients. Approval may be granted for the following:

- 1) Private for profit degree-granting institutions (Colleges and Universities);
- 2) Professional/Vocational certificate or diploma granting institutions (Non-College Degree);
- 3) On-Job-Training (OJT) establishments (6 to 24 months training programs);
- 4) Non- registered apprenticeship establishments (more than 24 months and annual related training); and
- 5) Flight Training Schools (for pilot licenses and aviation employment).

Upon approval, the SAA provides continuous oversight by conducting on-site compliance survey visits. Technical assistance visits are conducted when deemed necessary by the SAA or at the request of Veterans Affairs or the facility certifying official. The SAA also conducts outreach activities to foster usage of the GI Bill (7.1-6, Veterans Education and Training Programs, continued).

Related Activity	FY 2007-08	FY 2008-09	FY 2009-10	FY 2010-11	FY 2011-12*
Number of Program Approvals for degree(s), diploma(s), and certificate(s) at each school approved for veterans benefits	3,604	3,632	3,793	4,101	900
On-the-Job Apprenticeships and T	raining:				
Number of Business/Organizations across S.C. involved	139	157	135	74	47
Number of Veterans enrolled in Career Training Programs	348	373	375	153	119
Number of Approved Career Training Objectives (i.e., types of available jobs)	224	235	276	231	176
Number of the Types of Career Training Objectives in which Veterans Participated	78	89	32	27	32

^{*}Note: The program and facility approvals are significantly lower than previous years. The lower numbers is due to PL 111-377, section 203. This has changed the day-to- day operation for the State Approving Agencies (SAA) across the nation. The SAA will conduct compliance surveys at all proprietary schools for profit, non-registered apprenticeship and on-the-job training facilities.

7.1-7, PROGRAMS FOR PROMOTING EARLY AWARENESS OF HIGHER EDUCATION AND PREPARATION FOR PARTICIPATION IN HIGHER EDUCATION

7.1-7a, Gaining Early Awareness and Readiness for Undergraduate Programs (GEAR UP)

In August 2005, CHE was officially notified that the US Department of Education awarded CHE a second federal GEAR UP grant for \$2.4 million over six years for a total of \$14.8 million. GEAR UP is a national grant program to support early college preparation and awareness activities for rural and low-income students.

S.C. GEAR UP provided direct services to seventeen high schools, both rural and low-income, along the I-95 corridor of our state to give students the skills and support they need to prepare for, enter, and succeed academically in postsecondary education. All students participating in S.C. GEAR UP programs took rigorous college preparatory courses in order to meet college admission requirements. At the end of Year 6 of the grant, S.C. GEAR UP staff coordinated the efforts of the stakeholders to implement fully the planned activities of the grant and helped 2,902 students and families in our state to pursue their dreams of attaining postsecondary education. Results in May, 2011 for the senior students were 87.5% of the students graduating high school. Of the graduating students, 31.1% were accepted to a 2-year or less postsecondary education institution and 44%were accepted to a four-year postsecondary education institution for a total of 75.1% accepted to college.

Students who did not graduate have continued to receive services during an extension of the sixth year from June, 2011 continuing until the end of the extension in August, 2012 as approved by the US Department of Education. Continued services include tutoring, mentoring, credit recovery, college visits, recruiting volunteers, job shadowing, career assessment, financial

literacy, test preparation, parent contact and visits so students will graduate high school and enter postsecondary education. To provide S.C. GEAR UP schools with programs and activities to help students improve their college readiness, CHE partnered with the S.C. Chamber of Commerce, the S.C. Department of Education, S.C. Governor's School for Science and Mathematics (SCGSSM), and S.C. colleges and universities. By working together toward common goals, S.C. GEAR UP and its partners encouraged students to stay in school, raise their academic and career aspirations, and enroll in rigorous college preparatory courses in order to be prepared to meet college admission requirements.

The Director of Business Relations at the S.C. Chamber of Commerce coordinated the business and community involvement portion of the S.C. GEAR UP program. Charged with improving academic achievement by partnering businesses with the seventeen S.C. GEAR UP schools, the S.C. Chamber has secured over 200 business partnerships since the beginning of the grant and over 15,511 volunteer hours in year six of the grant. Each business partnership provided unique services to the schools and established a mutually beneficial relationship with the students, parents and educators. College and university partners provided in-class, school-wide and evening workshops at all S.C. GEAR UP schools to students and parents on college admissions, applications and financial and economic literacy. SCGSSM implemented professional development seminars for S.C. GEAR UP teachers and S.C. GEAR UP provided computers for each of the seventeen schools.

As part of GEAR UP program evaluation, an Annual Performance Report (APR) is prepared to show S.C. GEAR UP's success and progress for the US Department of Education. The APR is used by the US Department of Education to determine whether substantial progress has been made toward meeting the goals and objectives for the program and used to collect data addressing the performance of S.C. GEAR UP. Below in GEAR UP Table 1 are data from the S.C. GEAR UP statistical sample provided in the APR that demonstrate the intensity of services provided to S.C. GEAR UP students, parents, and educators for the 2010-2011 school year, Year 6 of the grant period. Subsequent reports will show the full impact of the implementation of the S.C. GEAR UP program.

Table 1. GEAR UP Services Provided during 2010-11 School Year

Type of Service Provided to STUDENTS	Number of Students Who Received Service	Average Hours of Service Per Student Receiving the Service Per Year
Tutoring / academic enrichment	2,255	81.7
Rigorous academic curricula	512	54.0
Comprehensive Mentoring	2757	56.7
Advising/academic and career	2,561	19.9
planning		
College visit/college student	1,372	5.4
shadowing		
Job site visit/job shadowing	569	4.4
Summer programs	536	47.6
Educational field trips	598	9.6
Workshops	1,371	2.7
Family events/Cultural events	1,848	2.1
Financial Aid Counseling	2,424	14.0

(GEAR UP Table 1, continued)

Type of Service Provided to PARENTS	Number of Parents Who Received Service	Average Hours of Service Per Participant Receiving the Service Per Year
Workshops on college prep/financial aid	2,042	7.2
Counseling/advising	2,571	9.0
College visits	456	6.5
Family events	1,802	8.7

\mathbf{c}	Average hours of professional development per participating teacher
938	35.5

In September, 2011, CHE was officially notified that the US Department of Education awarded CHE a third federal GEAR UP grant for \$3.4 million over six years and \$1.9 million for a seventh year for a total of \$22.3 million. SC GEAR UP began serving 3,623,7th grade students in 24 middle schools along the I-95 corridor providing services in a cohort approach through the students' freshman year at a post-secondary education institution. SC GEAR UP is providing direct services to students and their families in both rural and low-income schools to give students the skills and support they need to prepare for, enter, and succeed academically in postsecondary education.

The Director and Assistant Director of Business Relations at the S.C. Chamber of Commerce coordinates the business and community involvement portion of the S.C. GEAR UP program. Charged with improving academic achievement by partnering businesses with the 24 S.C. GEAR UP schools, the S.C. Chamber has secured in the first quarter of the new grant over 16 business and community partnerships including faith-based and banking relationships for family financial literacy with over 689 volunteer hours. Each business partnership provides unique services to the schools and establishes a mutually beneficial relationship with the students, parents and educators.

As part of GEAR UP program evaluation, an Annual Performance Report (APR) is prepared to show S.C. GEAR UP's success and progress for the US Department of Education. The APR is used by the US Department of Education to determine whether substantial progress has been made toward meeting the goals and objectives for the program and used to collect data addressing the performance of S.C. GEAR UP. Below in GEAR UP Table 2 are data from the S.C. GEAR UP statistical sample provided in the APR that demonstrate the intensity of services provided to S.C. GEAR UP students, parents, and educators for the 2011-2012 school year, Year 1 of the grant period. Subsequent reports will show the full impact of the implementation of the S.C. GEAR UP program.

Table 2. GEAR UP Services Provided during 2011-12 School Year

Type of Service Provided to STUDENTS	Number of Students Who Received Service	Average Hours of Service Per Student Receiving the Service Per Year
Tutoring / academic enrichment	2,784	9.9
Rigorous academic curricula	741	67.0
Comprehensive Mentoring	3,010	2.2
Advising/academic and career planning	3,444	4.2
College visit/college student	515	6.7

shadowing		
Job site visit/job shadowing	363	2.8
Summer programs	0	0.0
Educational field trips	336	4.4
Workshops	693	2.5
Family events/Cultural events	863	2.8
Financial Aid Counseling	462	0.6

Type of Service Provided to PARENTS	Number of Parents Who Received Service	Average Hours of Service Per Participant Receiving the Service Per Year
Workshops on college prep/financial aid	77	0.2
Counseling/advising	2,988	0.1
College visits	7	2.3
Family events	456	0.1

Number of TEACHERS who taught S.C.	Average hours of professional
GEAR UP during the reporting period	development per participating teacher
206	2.0

7.1-7c, College Goal South Carolina

In the summer of 2006, CHE was awarded a three-year grant from the Lumina Foundation to implement College Goal Sunday in S.C. This program, which aims to increase the number of college-bound students completing the "Free Application for Federal Student Aid" (FAFSA), was piloted along the I-95 corridor. College Goal South Carolina has evolved into a true statewide effort. In 2011, College Goal South Carolina events were hosted in 17 areas throughout S.C. Nearly 620 students and their families were served at College Goal South Carolina events, and over 180 financial aid officers, their staffs and school guidance counselors helped make this event a resounding success. CHE staff will continue expanding the program and will apply for a College Goal South Carolina Grant in 2012. For the sixth consecutive year, College Goal South Carolina programs were hosted by various institutions throughout South Carolina. On Saturday, February 18, 2012, the following 17 institutions participated in this event: Central Carolina Technical College, Claflin University, Columbia International University, Francis Marion University, Greenville Technical College, Horry-Georgetown Technical College, Lander University, Midlands Technical College, Newberry College, Spartanburg Community College, USC Lancaster, USC Upstate, USC Trio Programs, Technical College of the Lowcountry, Tri-County Technical College, Trident Technical College, Williamsburg Technical College where 1290 families were served.

S.C. College Goal South Carolina Program, 2011-12					
Site	Number of Families Attending	Number of Volunteers			
Central Carolina Technical College	48	24			
Claflin University	18	9			
Columbia International University	35	8			
Francis Marion University	21	2			
Greenville Technical College	89	15			
Horry-Georgetown Technical College	29	17			

S.C. College Goal South Carolina Program, 2011-12				
Site	Number of Families Attending	Number of Volunteers		
Lander University	30	13		
Midlands Technical College	26	25		
Newberry College	26	6		
Spartanburg Community College	14	1		
USC Lancaster	22	13		
USC Upstate	105	25		
USC Trio Programs	12	29		
Technical College of the Lowcountry	18	5		
Tri-County Technical College	28	11		
Trident Technical College	50	2		
Williamsburg Technical College	89	18		
Total College Goal South Carolina	660	223		

7.1-7d, College Access Challenge Grant Program

In August 2008, CHE was officially notified that the US Department of Education awarded S.C. the federal College Access Challenge Grant (CACG). Over the course of two years, S.C. received nearly \$2 million dollars to implement college awareness programs under the grant guidelines. The purpose of the CACG program is to foster partnerships among federal, state, and local governments and philanthropic organizations through matching challenge grants that are aimed at increasing the number of low-income students who are prepared to enter and succeed in postsecondary education. CACG is committed to providing a grassroots community-based program throughout the state based on the belief that college success is possible for students who prepare academically and graduate from high school. CHE staff has worked to implement a comprehensive array of services designed to increase South Carolinians' awareness of and success in postsecondary education. S.C.'s CACGP initiatives include:

The S.C. HEART Award

The Higher Education Awareness Readiness Transition (HEART) Award was created to recognize outstanding school counselors and their guidance programs. Counselors play a pivotal role in addressing the academic, personal, social, and career development of all students through comprehensive guidance programs. These programs serve as a springboard for young minds as they explore the possibilities of postsecondary education. The HEART Award is open to all school counselors working in S.C.'s schools. Applicants should demonstrate strong professional expertise and success in preparing students for postsecondary opportunities. Successful applicants emphasize creating a college-going culture from elementary through high school to include career exploration, appropriate course selection and planning, college application process (financial aid, state scholarships, grants, etc.). Since its inception in 2008, the HEART Award has recognized twelve winners, twelve finalists, and over 70 participants.

College Application Month

Modeled after North Carolina's national best practice model, S.C. College Application Month was established to show all students that college is possible, if they prepare. The goal of College Application Month is to provide a forum for all S.C. seniors to complete and file college applications. While much of the focus of College Application Month is geared toward first-generation college students and students who may not otherwise apply to college, participating high schools are encouraged to include activities for all students, including freshmen, sophomores, juniors, and seniors who have already applied to college. In fall 2009, CHE piloted College Application Month events throughout the months of September and October. In the inaugural year, events were held at 10 high schools and over 1000 seniors completed nearly 2000 college applications. For 2010, the CHE and the S.C. Department of Education have declared October as College Application Month. Throughout the month of October 2010, 57 S.C. high schools hosted individual College Application

Day events where 15,000 students received assistance completing and filing college applications. On average, each student completed two applications and a total of over 30,000 applications were submitted to colleges throughout the state of S.C. In 2011, over 121 high schools participated in College Application Month and 15,000 students received assistance completing and filing college applications. On average, two applications were completed by each student that participated, and a total of over 40,000 applications were submitted to colleges throughout the state of South Carolina. Three new Regional Coordinators were selected in the expansion of College Application Month.

College Application Month 2012

An anticipated 150 high schools and 35,000 students will participate in College Application Month in 2012. During the course of the program, over 25,000 students received assistance completing college applications and over 60,000 college applications were completed and submitted.

S.C. CAN GO Media Campaign

The S.C. CAN GO Media Campaign is an integrated marketing and advertising campaign designed to promote a college-going culture in S.C. and to raise needed college access awareness throughout the state. The primary goal of this campaign is to encourage S.C. students and families to take an active role in pursuing higher education. SC CAN has developed a productive partnership with the South Carolina Regional Education Centers (RECs). The REC staff recruits high profile individuals from the State of South Carolina, such as athletes, entertainers, legislators and community leaders, to speak with and mentor low-income students. A new website, www.screcs.sc.gov, was launched in January 2012. The website was developed as part of a marketing plan for SC CAN to raise the presence of the REC via in-bound marketing utilizing social media. Websites for each REC are maintained individually and are focused on the goals of the community, education, and business partnerships.

S.C. CAN GO Website (<u>www.SCCANGO.org</u>)

The Website, www.sccango.org, serves as a definitive source for anyone searching for information on how to prepare for a postsecondary education. The tone communicates that this site is a resource for helping students help themselves or for helping visitors help the students in their lives reach their goals of pursuing postsecondary education. The language is simple and direct, with a focus on calming fears and debunking common misperceptions regarding college access. It presents information that assists in decision-making and knocking down barriers of getting to college. The site is built using a Content Management System allowing for easy updates by designated CHE staff and uses Search Engine Optimization strategies to build and increase relevant site traffic. The site's main navigation routes visitors based on who they are, giving CHE the opportunity to deliver key messages to each audience quickly and effectively. Popular tools such as financial aid calculators and resource downloads are available on every page, enhancing the ease of finding what visitors need when they need it. In addition to offering each audience simple breakdowns of their role in preparing for postsecondary education and the tools they need to understand the process, unique pages for each audience (students, parents, community leaders, and educators) are available.

Go Alliance Collaborative Counselor Training Initiative

CHE collaborated with the Southern Regional Education Board's (SREB) Go Alliance and the states of Alabama, Delaware, Georgia, Mississippi, and Tennessee to create and deliver the *Collaborative Counselor Training Initiative*. The course consists of four interactive modules with twelve one-week sessions. These sessions are designed for school counselors to develop an understanding of their role in developing a college-going mission for all students, particularly students in poverty and those that are facing other barriers in postsecondary planning. Additionally, the sessions help counselors develop approaches for communicating and working with high-poverty students and diverse populations to remove barriers to high aspirations and achievement. Collaborative Counselor Training Initiative was offered in the fall of 2010 and the spring of 2011 and was completed by a total of eighty-two high and middle school counselors. The fall 2012 and spring 2013 modules will focus on the following: *The Role of the Counselor in Promoting Career and Academic Planning, Engaging Students in Early Career Awareness and Planning, and Guiding Parents and Students through the Complexities of Financial Aid.* In addition, during 2012, a new module is in development. This module will focus on students in the <u>middle grades</u>, including re-engaging at-risk middle students in education, developing early career awareness and planning, using data to guide academic planning,

and transitioning students from elementary grades to the middle grades and from the middle grades to high school.

S.C. CAN

The primary mission of the S.C. College Access Network (SC CAN) is to expand postsecondary educational awareness, access, and attainment throughout S.C., particularly among low-income, first generation, and underrepresented students and their families. In addition, SC CAN will: (a) develop an inventory of existing college awareness and access programs in S.C.; (b) promote local grassroots college awareness and access programs throughout the state; (c) showcase state and national best practices relating to college awareness and access; (d) provide counsel to communities seeking to start college awareness and access programs, and (e) act as a catalyst for change in advocacy and public policy initiatives relating to low-income, first generation, and underrepresented students and their families.

College Access Poll

Under the leadership of Dr. Scott H. Huffman and on behalf of the CHE, the Social & Behavioral Research Lab at Winthrop University conducted a statewide statistical poll, The College Access Challenge Poll, to assess the parental perceptions of postsecondary education opportunities of S.C. high school students. The College Access Challenge Poll surveyed 806 S.C. parents with a student between the ages of 13 and 19 in public school. The sample provided a statistically significant margin of error of ±3.4%. In addition, the poll oversampled households below the median household income that also had a student between the ages of 13 and 19 in public school. The survey used both sampletargeted and random digit dialing methodologies to ensure that no segment of the population was excluded. Regardless of which sample selection procedure was used to determine a selected household, all selected households were screened for students between the ages of 13 and 19 in public school. The results of the survey gleaned from preliminary data were that over 90% of parents surveyed have high hopes and expectations that their children will obtain a postsecondary degree. Students themselves also expect to attend college. Through the poll, it was learned that parents rely on schools for information and say that schools have been helpful, but that school personnel has to initiate the conversations. Most parents suggest that they are saving money for college, but they are relying on traditional savings accounts. This implies that parents need more comprehensive information regarding the numerous financial aid opportunities available to S.C. residents. A plurality sees two-year technical, community, and vocational schools as a cost-saving alternative. The data suggest that if low-income students are going to attend and complete college, then their parents will need significant help from educators, counselors and others. The poll results were further segmented and analyzed by income level, race and regions of the state. Conclusions drawn from the data suggest that, even when accounting for these factors, S.C. parents still have high expectations for their children to attend college. While S.C. parents lean heavily on schools for information, most do not initiate conversations with school personnel about college requirements or financial aid. Most parents report that schools are helpful and say that they are saving money for college, though this is not likely with persons living below the median household income. Finally, it also seems that they would benefit from a "one stop shopping" site with information about the college process.

Counselor Resource Manual

The counselor resource manual is designed to describe all resources, activities, courses, and other applicable support available to school counselors across the state. The manual will be available online and in hard copy at every middle and high school in the state. Because school counselors are often one of the influential sources of information for students, it is important that they have all of the information that they need to appropriately advise the students that they serve. The following content will be included: (a) Financial Assistance Resources (types of financial aid, list of helpful Web sites); (b) Scholarship-Specific Information (CHE, state scholarships, corporations who provide scholarship/grants, national grants/scholarships); (c) College Admission Requirements (differentiating between requirements for each type of institution); (d) College Awareness Lesson Plans, and (e) State and national organizations promoting college awareness. In addition, sections specifically addressing the different types of conversations that middle school counselors have with students and parents versus high school counselors and their student/parent meetings will be included. The manual will be delivered to every middle and high school counselor in fall 2012.

7.1-8, ENSURING QUALITY ACADEMIC PROGRAMS

Table 7.1-8a, Academic Program Review

Ensuring academic program quality is one of the primary functions of CHE. Statewide academic program review involving objective outside consultants provides a means of providing assurances of quality to the state, but decreased state funding in recent years has virtually eliminated this quality control initiative and CHE has been unable to conduct its on-going process for the statewide review of academic programs. The last reviews completed as part of this process were completed in 2001-02. CHE has discontinued its participation as part of its responsibilities under the three-way partnership of the CHE, the State Department of Education, and NCATE (National Council for the Accreditation of Teacher Education) in the review of teacher education programs effective May 1, 2010 because of continued budget cuts. For non-teacher education programs, the CHE continues its biennial program productivity review process to monitor enrollment and degree production in existing academic programs. (Table deleted per explanation above.)

Table 7.1-8b, Academic Program Approval and Review Activity

CHE is responsible for the approval of new academic degree programs at the associate degree level and higher. Thorough analysis of new program requests ensures that programs are well developed, provide adequate resources, and are not unnecessarily duplicative. The following table summarizes activity in this area.

Related Activity	FY 2007-08	FY 2008-09	FY 2009-10	FY 2010-11	FY 2011-12
Number of Program Planning Summaries Reviewed	36	40	22	18	23
Number of New Program Proposals Reviewed	18	19	23	16	13
Number of Existing Programs Terminated	13	22	45	26	49
Number of Program Modifications Reviewed	2	12	6	7	6
Number of Existing Centers Terminated	0	4	1	0	0
Number of Notification Changes	64	38	86	70	87

Table 7.1-8c, Academic Policy Development & Participation in Advisory Activities

The following table summarizes other important work of CHE in light of CHE's advisory role in regard to academic policies. As a note, members of CHE's division of Academic Affairs and Licensing served as liaison in FY 2010-11 to 40 statewide committees and organizations, national and regional organizations, and governmental agencies, all of which are stakeholders in higher education. This liaison activity involves not only attendance at meetings but on occasion participating in interviews, reading grant proposals, making presentations, and participating in other activities.

(*Table 7.1-8c*)

Related Activity	FY 2007-08	FY 2008-09	FY 2009-10	FY 2010-11	FY 2011-12
Number of NEW Academic Policies Developed	_	1 Revised "Policies & Procedures for New Academic Program Approval Termination"	1 Policy on the Addition and Removal of Programs Eligible for LIFE/Palmetto Fellows Scholarship Enhancement	1 Revised "Policies & Procedures for New Academic Program Approval Termination	
Number of NEW Grant Proposals or Guidelines Developed	-	-	1	-	-
Number of Reports, Articles, Presentations Prepared on Academic Issues	-	16	24	31	31
Participation in Interagency Taskforces & Committees: (#Taskforces/Committees)	43	43	43	40	32

Table 7.1-8d, Competitive Grant Programs for Public Institutions

As part of its responsibilities, CHE acts to foster an environment for research, teacher improvement and technology initiatives through the administration of several competitive grants programs. CHE administers a state-funded competitive grant program for four-year institutions that is intended to increase research activities of these institutions. Considerable energy and attention are also directed toward improving teacher education through several CHE-administered grant programs designed to provide enhanced professional development opportunities for pre-service and in-service teachers and through engaging in K-20 activities in collaboration with the State Department of Education The following tables provide information regarding several of the competitive grant programs administered by CHE's Academic Affairs and Licensing Division.

Competitive Grant	FY	FY	FY	FY	FY
Program	2007-08	2008-09	2009-10	2010- 11	2011-12
Improving Teacher Quality					
Program	12/26	8/9	15/11	19/10	16/10
# of Submissions/# of Awards					
Professor of the Year:					
# of Submissions	36	35	39	38	35
# of Finalists	10	10	10	10	10
# of Top Awards	2	2	2	3	2
Service Learning Competition					
# Submissions	15	24	16	20	16
# Awards	3	3	4	3	3
Centers of Teacher Excellence					
Program					
# Submissions	10	8	4	8	8
# Awards	6	6	4	4	4

Table 7.1-8e, Competitive Grant Program for Public Institutions – Dollars Awarded The following table details the dollars awarded through the various competitive grants shown in 7.1-8d.

Program	FY 2007-08	FY 2008-09	FY 2009-10	FY 2010-11	FY 2011-12
Improving Teacher Quality Program	\$1,197,848	\$806,116	\$968,364	\$983,303	\$760,563
Professor of the Year Program	Each of the two award winners receives a \$5,000 prize. Each finalist receives \$500. Awards were suspended in FY 2009-10 due to lack of state-provided funds. However, when the state funding was lost to budget cuts, the support of the S.C. Higher Education Foundation enabled the awards to be continued.				
EIA Centers of Teacher Excellence Program	\$709,101	\$679,111	\$495,000	\$487,500	\$489,555

Table 7.1-8f, Institutional Program Licensing Activity

A major area of endeavor for CHE is the licensing of degree-granting and non-degree institutions both for profit and not-for-profit, seeking to operate in the state. This process is designed to provide consumer protection by ensuring that minimum standards, which have been increasingly aligned to the standards of the regional accrediting body, the Southern Association of Colleges and Schools (SACS), are met.

Related Activity	FY 2007-08	FY 2008-09	FY 2009-10	FY 2010-11	FY 2011-12
New Agent Permits	183	219	293	380	296
Transcripts Requested	278	292	261	226	248
New Licenses – Degree Granting: Initial Licenses Amendments to Licenses	2 9	3 9	2	0 2	3 5
Non-Degree Granting Licenses Issued	179	184	195	212	196
Licenses Relinquished, Deferred, Denied, or Revoked	5	4	3	2	4
Student Complaints	59	60	95	71	72

7.1-9, RESEARCH UNIVERSITY INFRASTRUCTURE ACT PROJECT CERTIFICATION

Under the SC Research University Infrastructure Act (RUIA) [Act 187 of 2004], \$220 million in bond funds became available to SC's three senior research institutions (Clemson University, the University of South Carolina, and the Medical University of South Carolina) for research infrastructure projects. In order to access RUIA bond funds, each research institution must acquire non-state matching funds totaling at least 50% of the cost of each RUIA project. The SmartState Program Review Board certifies the required non-state match. CHE staff assists the SmartState Program Review Board in verifying the non-state match and preparing each project certification for subsequent approval by the Joint Bond Review Committee (JBRC) and the SC Budget & Control Board (B&CB). The table outlines RUIA projects certified and proposed to date.

Research Institution	Phase I	Phase II	Phase III	Total
Clemson	\$41,700,000*	\$12,643,974*	\$5,000,000* \$7,000,000* \$5,000,001**	\$71,343,975
USC	\$58,000,000*	\$13,333,333**	N/A	\$71,333,333
MUSC	[SEE NOTE]	\$77,322,692*	N/A	\$77,322,692
Totals	\$99,700,000	\$103,299,999	\$17,000,001	\$220,000,000

Projects listed were proposed or approved between 2005 and 2009. Phases I, II, and III include infrastructure construction or upgrades at multiple facilities. The figures reflect bonds *authorized* to be issued by the Office of the State Treasurer— not bonds actually issued.

^{*} Proposals which have been certified by the SmartState Program Review Board and approved by JBRC and B&CB.

^{**} Proposals awaiting formal certification by the SmartState Program Review Board; figures provided are an estimated total. NOTE ON MUSC PHASE I: Phases I and II for MUSC were combined via recertification by the SmartState Program Review Board on December 12, 2007. The original Phase I certification was \$36.071 million.

7.1-10, SMARTSTATE PROGRAM (FORMERLY KNOWN AS S.C. CENTERS OF ECONOMIC EXCELLENCE)

In 2002, the South Carolina General Assembly passed the Research Centers of Economic Excellence Act in order to promote growth of the knowledge-based economy in South Carolina. Oversight of the SmartState Program is provided by the SmartState Program Review Board. The South Carolina Commission on Higher Education approves the budget for the SmartState Program Review Board's operations and also provides staff support for the program's day-to-day operations. South Carolina Education Lottery funds in the amount of \$180 million have been appropriated for the program since the 2002-2003 Fiscal Year. Since Fiscal Year 2002-2003, 48 research proposals totaling \$191.6 million have been approved for funding. South Carolina's three research institutions are required to raise dollar-for-dollar, non-state matching funds in order to access state funding.

The most current information on the SmartState Program is available at www.smartstatesc.org . A list of funded proposals as of fiscal yearend 2011-12 follows:

Funding Year 2002-2003					
Institution (fiscal institution first)	Proposal Title	Endowed Chairs	Proposal Amount		
Clemson	Automotive Systems Integration	1	\$5 million		
Clemson	Automotive Manufacturing	1	\$5 million		
USC	Nanostructures	1	\$4 million		
USC/MUSC	Brain Imaging	3*	\$5 million		
MUSC	Proteomics	2	\$4 million		
MUSC	Neuroscience	3	\$3 million		
MUSC/USC/CoC	3**	\$4 million			
Total Awarded in 2002-2003	14	\$30 million			
	Funding Year 2003-2004				
Institution (fiscal institution first)	Proposal Title	Endowed Chairs	Proposal Amount		
Clemson	Automotive Design & Development	1	\$5 million		
Clemson	Electronic Systems Integration	1	\$3 million		
Clemson	Photonic Materials	1	\$5 million		
USC	Polymer Nanocomposites	1	\$3.5 million		
USC	Hydrogen Economy I ***	2	\$2.5 million		
MUSC/Clemson/USC	Regenerative Medicine	3	\$5 million		
MUSC/USC	Translational Cancer Therapeutics	2	\$5 million		
Total Awarded in 2003-2004	ı	11	\$29 million		

^{*} Revised to three chairs by act of the SmartState Program Review Board on January 12, 2009.

^{**} Revised to three chairs by act of the SmartState Program Review Board on February 23, 2010.

^{***} The Hydrogen Economy Center of Economic Excellence was approved during 2003-2004. Funding for one half of this Center was provided in 2003-04, the other half in 2004-2005.

SC Centers of Economic Excellence Funded Proposals (continued)

	Funding Year 2004-2005			
Institution (fiscal institution first)	Proposal Title	Endowed Chairs	Proposal Amount	
Clemson	Restoration [WITHDRAWN]	_	[\$3 million]	
Clemson	Electron Imaging [WITHDRAWN]	_	[\$5 million]	
USC	Catalysis for Renewable Fuels	1	\$3 million	
USC	Hydrogen Economy II*	[See 03-04.]	\$2.5 million	
USC/Coastal Carolina	Tourism & Economic Development	1	\$2 million	
MUSC	Gastrointestinal Cancer Diagnostics	2**	\$5 million	
MUSC/USC	Cancer Drug Discovery	4	\$5 million	
MUSC/USC	Vision Science	3	\$4.5 million	
Total Awarded in 2004-2005		11	\$22 million	
	Funding Year 2005-2006			
Institution (fiscal institution first)	Proposal Title	Endowed Chairs	Proposal Amount	
Clemson	Supply Chain Optimization & Logistics	1	\$2 million	
Clemson	Urban Ecology and Restoration	1	\$2 million	
Clemson	Advanced Fiber-Based Materials	1	\$4 million	
Clemson	Molecular Nutrition [WITHDRAWN]	_	[\$2 million]	
USC	Solid Oxide Fuel Cells	1	\$3 million	
USC/MUSC	Childhood Neurotherapeutics	3	\$5 million	
MUSC	Molecular Proteomics in Cardiovascular Disease & Prevention	2	\$5 million	
MUSC/USC	Clinical Effectiveness & Patient Safety†	3	\$5 million	
Total Awarded in 2005-2006		12	\$26 million	
	Funding Year 2006-2007			
Institution (fiscal institution first)	Proposal Title	Endowed Chairs	Proposal Amount	
Clemson/MUSC	Health Facilities Design & Testing ††	2	\$2 million	
USC	Rehabilitation and Reconstruction Science	1	\$5 million	
USC	Strategic Approaches to the Generation of Electricity	· I I		
USC/MUSC/Clemson	Healthcare Quality	2	\$5 million	
USC/Clemson	Senior SMART™ Center ±	3	\$5 million	
MUSC	Tobacco-Related Malignancy	2	\$5 million	
MUSC/USC	Stroke	3	\$5 million	
Total Awarded in 2006-2007		14	\$32 million	

^{*} The Hydrogen Economy Center of Economic Excellence was approved during 2003-2004. Funding for one half of this Center was provided in 2003-04, the other half in 2004-2005.

^{**} Increased from one to two by act of the SmartState Program Review Board on September 8, 2008.

[†] On September 9, 2008, the SmartState Program Review Board approved a revision to this proposal which relinquished Clemson University as a collaborative partner and transferred the Chair at Clemson to MUSC.

^{††} The state award total for this Center was revised from \$5 million to \$2 million by the SmartState Program Review Board on June 11, 2012.

[±] The SeniorSMART Center of Economic Excellence was approved in 2007-2008. Funding was provided from 2006-2007 dollars.

SC Centers of Economic Excellence Funded Proposals (continued)

	Funding Year 2007-2008		
Institution (fiscal institution first)	Proposal Title	Endowed Chairs	Proposal Amount
Clemson	Optoelectronics	1	\$2 million
Clemson	CyberInstitute	1	\$2 million
USC	Environmental Nanoscience and Risk	1	\$3 million
USC	Nuclear Science and Energy	1	\$3 million
MUSC	Renal Disease Biomarker	2	\$5 million
MUSC/Clemson	Cancer Stem Cell Biology	2	\$5 million
MUSC/USC/Clemson	Advanced Tissue Biofabrication	3	\$5 million
MUSC/USC/SCSU	Cancer Disparities*	3	\$3.6 million
MUSC/USC	Medication Safety & Efficacy*	1	\$2 million
Total Awarded in 2007-200	15	\$30.6 million	
	Funding Year 2008-2009		
Institution (fiscal institution first)	Proposal Title	Endowed Chairs	Proposal Amount
Clemson	Tissue Systems Characterization [WITHDRAWN]	_	[\$3 million]
USC	General Atomics Center for Development of Transformational Nuclear Technologies	1	\$3 million
USC/MUSC	Development of Transformational	2	\$3 million \$3 million
	Development of Transformational Nuclear Technologies		
USC/MUSC	Development of Transformational Nuclear Technologies Healthful Lifestyles** Lipidomics, Pathobiology and Therapy	2	\$3 million
USC/MUSC MUSC	Development of Transformational Nuclear Technologies Healthful Lifestyles** Lipidomics, Pathobiology and Therapy	2 2	\$3 million \$5 million
USC/MUSC MUSC	Development of Transformational Nuclear Technologies Healthful Lifestyles** Lipidomics, Pathobiology and Therapy	2 2	\$3 million \$5 million
USC/MUSC MUSC Total Awarded in 2008-2009	Development of Transformational Nuclear Technologies Healthful Lifestyles** Lipidomics, Pathobiology and Therapy Funding Year 2009-2010	2 2 5 5 Endowed	\$3 million \$5 million \$11 million
USC/MUSC MUSC Total Awarded in 2008-2000 Institution (fiscal institution first) Clemson	Development of Transformational Nuclear Technologies Healthful Lifestyles** Lipidomics, Pathobiology and Therapy Funding Year 2009-2010 Proposal Title	2 2 5 Endowed Chairs	\$3 million \$5 million \$11 million
USC/MUSC MUSC Total Awarded in 2008-200 Institution (fiscal institution first)	Development of Transformational Nuclear Technologies Healthful Lifestyles** Lipidomics, Pathobiology and Therapy Funding Year 2009-2010 Proposal Title Sustainable Development	2 2 5 Endowed Chairs 1	\$3 million \$5 million \$11 million Proposal Amount \$4 million

^{*} The Cancer Disparities Center of Economic Excellence and the Medication Safety & Efficacy Center of Economic Excellence were approved in 2008-2009. Funding was provided from 2007-2008 dollars.

^{**} The Healthful Lifestyles Center of Economic Excellence was approved in 2009-2010 with funding from 2008-2009 dollars.

Program Totals			
TOTAL LOTTERY APPROPRIATIONS (2003-2008)	\$180 million		
ACCRUED PROGRAM INTEREST USED FOR ADDITIONAL AWARDS *	\$11.6 million		
TOTAL FUNDS AWARDED (2003-2010)	\$191.6 million		

^{*} As permitted by S.C. 2-75-30(A).

Research Institution Totals						
Institution	Centers Awarded	Chairs Created	Chairs Appointed (Remaining to be Apptd)	State Funds Drawn		
Clemson University	12	15	6 (9)	\$40,781,799		
University of South Carolina	17	30	17 (13)	\$56,699,045		
Medical University of South Carolina	19	41	19 (22)	\$77,331,387		
TOTALS	48	86	42 (44)	\$174,812,231		

Program totals shown as of June 30, 2012. For updated information contact CHE or see www.smartstatesc.org



PROGRAM MISSION STATEMENT

The SC Centers of Economic Excellence Program serves the public interest by creating incentives for the state's research universities, in cooperation with other institutions of higher education in the state, to raise capital from non-state sources to fund endowments for specialized research professorships. These professorships in turn serve as the nucleus for unique, university-based research centers which cultivate critical, public-private industrial partnerships, expand the state's knowledge base, create well-paying jobs, and enhance economic opportunities and improve the quality of life for the people of South Carolina.

(Blank)