Workers' Compensation Update

August 2006

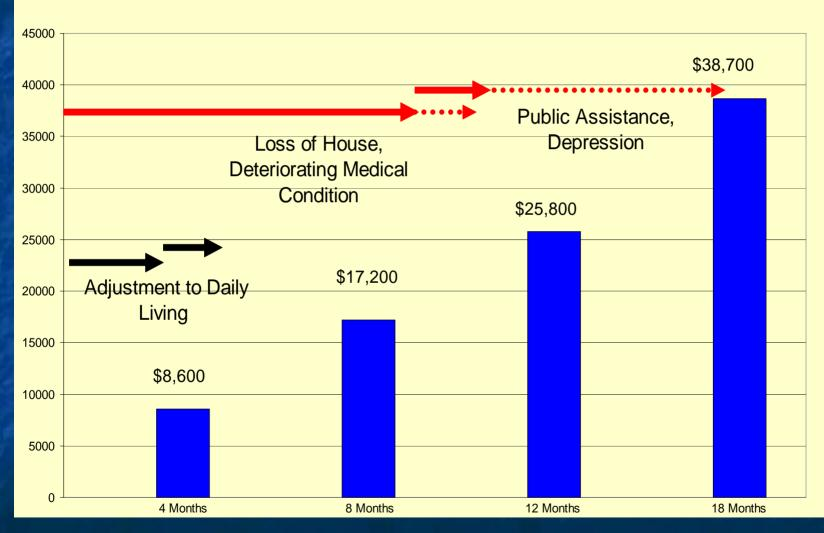
Agenda Last Time

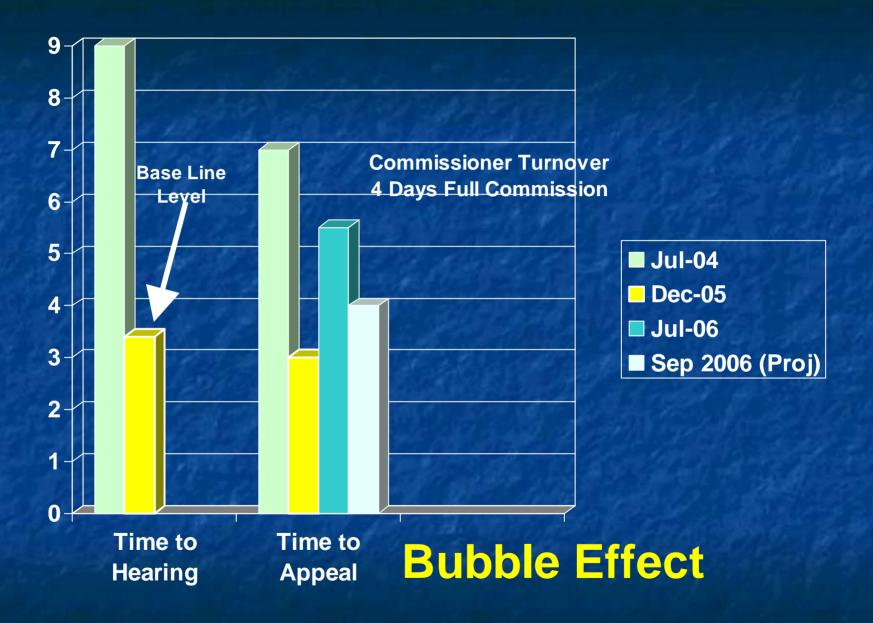
- Status of Workers' Compensation System
 - Mechanics
- NCCI Rate Request
- Oregon Study
- Hospital Advisory Committee

Agenda Today

- Status of Workers' Compensation System
 - Mechanics
- Impact of New Hospital Fee Schedule
- Oregon Study and Loss Cost Modifier

Time vs. Compensation (does not include medical)





Hospital Advisory Committee

- 18 Month Study
- Cross-sectional Membership
- Old System
 - Inpatient = 15% to 18% Discount to Charge
 - Outpatient = 12.1% Discount to Charge
- New System = 140% Medicare

Hospital Charges for WC

(per Budget & Control Board)



Average Charge Per Case SC Workers' Compensation Inpatient & Outpatient



Impact

- \$60 Million Savings in Direct Costs
- \$85 Million Savings to Business
- No Reduction in Benefits to Injured Workers
- Hospitals Still See An Increase Over 2000

Full Rate Loss Cost vs. Modifier

Loss Cost

(NCCI Rate Request)

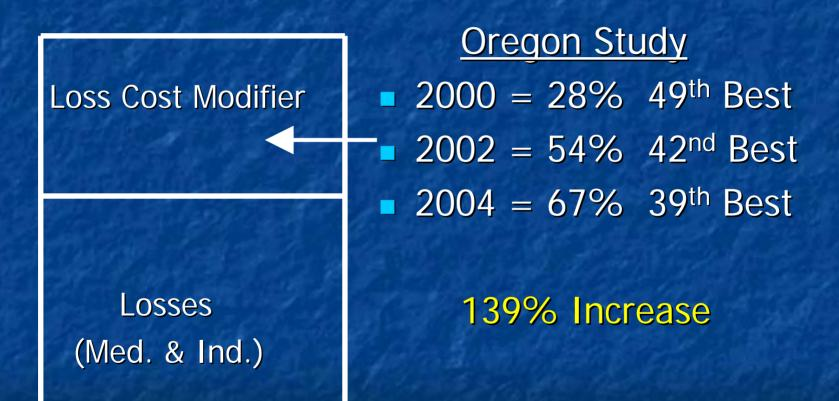
- Medical Costs
- Indemnity

Loss Cost Modifier

- Profit & Contingencies
- Taxes, Licenses., Fees
- General Expenses
- Production Expenses
- Loss Adjustment Exp.
- Loss Based Assessment
- Developed and Trended Losses

Loss Cost Modifier

(child of mid 1990's; deregulated 2003)



Oregon Study

	<u>Rank</u>	<u>ing</u>	Loss Cost Multiplier	
<u>State</u>	<u>2000</u>	<u>2002</u>	<u>2000</u>	<u>2002</u>
SC	49	42	28%	54%
NC	43	34	14%	22%
VA	51	49	19%	30%
TN	31	29	22%	19%
SC 200	1. 30th	Roct	67% 1 (N/ (5th)

Impact of 1.28 to 1.67

28% LCM to 67% LCM = Approx. \$80 Million

```
$850 Million Market
Minus Self Insured and Assigned Risk Pool
= $500 Million (Commercial Market)
Losses + LCM = 1.67 Losses
$500 \text{ Million } / 1.67 = $300 \text{ Million (Losses)}
28% x 300 Million = $84 Million
67% x 300 Million = $200 Million
```

Top 20 LCM (DOI – Jan 2006)

•	AIG Group	
	Amer. Home Assur.	1.75
	Comm. & Indus.	2.01
	Granite State	2.08
•	Liberty Mutual Grou	ıp
	LM Fire Ins.	1.93
	Lib. Mutual	2.22
	LM Ins.	1.45
	Liberty Ins.	1.64
	Wausau	2.82
•	Zurich Group	
	Key Risk	1.70
	Zurich Amer.	1.91
	THE RESIDENCE OF THE PARTY OF T	

Acc. Fund Ins.

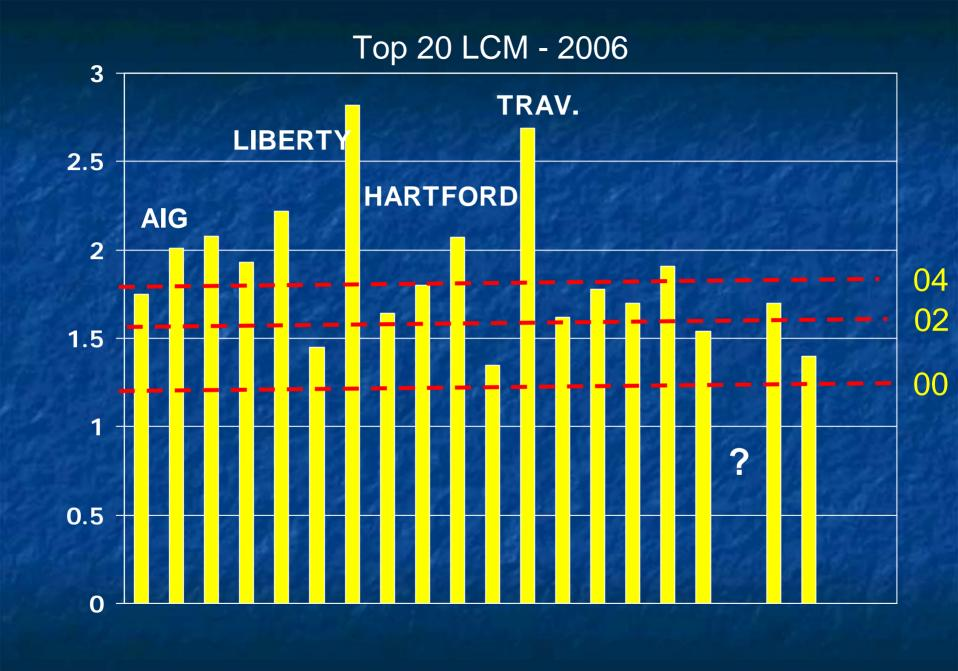
Hartford	Group
 i iai tioi a	CICAP

	Twin City	1.80
_	Hartford Under.	2.07
	Hartford Midwest	1.35

St. Paul Travelers Group

_	Travelers	2.69
	Phoenix	1.62

- Companion P&C 1.78
- Ace American 1.70
- Capital City 1.54
- American Interstate 1.40



Questions????